Consolidated Election April 5, 2011 **Official Canvass** 42.00.25 ſ Lake. 0.1 Dated: Thursday, April 21, 2011 Issued by: Mary Rakers

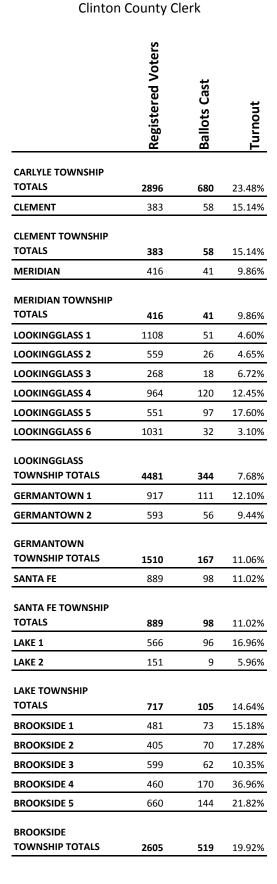
Mary Rakers Clinton County Clerk


Consolidated Election Tuesday, April 05, 2011 Mary Rakers

Clinton County Clerk

	Registered Voters	Ballots Cast	Turnout
ST ROSE 1	768	29	3.78%
ST ROSE 2	295	12	4.07%
ST ROSE TOWNSHIP TOTALS	1063	41	3.86%
WHEATFIELD	397	31	7.81%
WHEATFIELD TOWNSHIP TOTALS	397	31	7.81%
IRISHTOWN 1	551	81	14.70%
IRISHTOWN 2	280	14	5.00%
IRISHTOWN TOWNSHIP TOTALS	831	95	11.43%
EAST FORK	304	38	12.50%
EAST FORK TOWNSHIP TOTALS SUGAR CREEK 1	304 846	38 90	12.50% 10.64%
SUGAR CREEK 2	1101	165	14.99%
SUGAR CREEK 3	797	94	11.79%
SUGAR CREEK 4	851	180	21.15%
SUGAR CREEK 5	804	65	8.08%
SUGAR CREEK TOWNSHIP TOTALS	4399	594	13.50%
BREESE 1	931	100	10.74%
BREESE 2	938	56	5.97%
BREESE 3	1094	92	8.41%
BREESE 4	1093	66	6.04%
BREESE TOWNSHIP TOTALS	4056	314	7.74%
WADE 1	519	36	6.94%
WADE 2	772	46	5.96%
WADE TOWNSHIP TOTALS	1291	82	6.35%
CARLYLE 1	811	157	19.36%
CARLYLE 2	881	196	22.25%
CARLYLE 3	608	202	33.22%
CARLYLE 4	596	125	20.97%

Consolidated Election Tuesday, April 05, 2011 Mary Rakers





<section-header><section-header><section-header><section-header>

Mary Rakers

Mary Rakers Clinton County Clerk

C BREESE WD 1 FOR ALDERMAN WARD ONE (Vote For ONE)

	Registered Voters	Ballots Cast	Turnout	NORBERT TEBBE (INDEPENDENT)	FRANK T. RICHTER (INDEPENDENT)
REESE 1	9 20	60	۲ 10.87%	<u>9 N</u> 50	FR
BREESE TOWNSHIP TOTALS	920	100	10.87%	50	48
CLINTON COUNTY TOTALS	920	100	10.87%	50	48
TOTALS	920	100	10.87%	50	48

STATE OF ILLINOIS COUNTY OF CLINTON

C BREESE WD 1

I, Mary Rakers, Clinton County Clerk, do hereby certify that the above is a correct copy of the Canvass of votes cast at the Consolidated Election held in Clinton County on Tuesday, April 5, 2011. This canvass was made by the County Canvassing Board of Clinton County and is now on file in my office.

1 Jan Kers ía.

Dated: Thursday, April 21, 2011

<section-header><section-header><section-header><section-header>

Mary Rakers

Mary Rakers Clinton County Clerk

C BREESE WD 2 FOR ALDERMAN WARD TWO (Vote For ONE)

	Registered Voters	Ballots Cast	Turnout	CARL RATERMANN (INDEPENDENT)
	Regis	Ballo	Turne	CARL
BREESE 2	695	50	7.19%	48
BREESE TOWNSHIP TOTALS	695	50	7.19%	48
CLINTON COUNTY				
TOTALS	695	50	7.19%	48
TOTALS	695	50	7.19%	48

STATE OF ILLINOIS COUNTY OF CLINTON

C BREESE WD 2

I, Mary Rakers, Clinton County Clerk, do hereby certify that the above is a correct copy of the Canvass of votes cast at the Consolidated Election held in Clinton County on Tuesday, April 5, 2011. This canvass was made by the County Canvassing Board of Clinton County and is now on file in my office.

1 Jan Kers íα

Dated: Thursday, April 21, 2011

<section-header><section-header><section-header><section-header>

Mary Rakers

Mary Rakers Clinton County Clerk

C BREESE WD 3 FOR ALDERMAN WARD THREE (Vote For ONE)

	Registered Voters	Ballots Cast	Turnout	PAUL STEINMAN (INDEPENDENT)
BREESE 3	837	6 9	► 8.24%	63
BREESE TOWNSHIP TOTALS	837	69	8.24%	63
TOTALS	837	69	8.24%	63
TOTALS	837	69	8.24%	63

STATE OF ILLINOIS COUNTY OF CLINTON

C BREESE WD 3

I, Mary Rakers, Clinton County Clerk, do hereby certify that the above is a correct copy of the Canvass of votes cast at the Consolidated Election held in Clinton County on Tuesday, April 5, 2011. This canvass was made by the County Canvassing Board of Clinton County and is now on file in my office.

1 Jan Kers íα

Dated: Thursday, April 21, 2011

<section-header><section-header><section-header><section-header>

Mary Rakers

Mary Rakers Clinton County Clerk

C BREESE WD 4 FOR ALDERMAN WARD FOUR (Vote For ONE)

	Registered Voters	Ballots Cast	Turnout	GARY L. USSELMANN (INDEPENDENT)
			•	
BREESE 4	856	57	6.66%	47
BREESE TOWNSHIP				
TOTALS	856	57	6.66%	47
CLINTON COUNTY				
TOTALS	856	57	6.66%	47
TOTALS	856	57	6.66%	47

STATE OF ILLINOIS COUNTY OF CLINTON

C BREESE WD 4

I, Mary Rakers, Clinton County Clerk, do hereby certify that the above is a correct copy of the Canvass of votes cast at the Consolidated Election held in Clinton County on Tuesday, April 5, 2011. This canvass was made by the County Canvassing Board of Clinton County and is now on file in my office.

1 Jan Kers ía.

Dated: Thursday, April 21, 2011

Consolidated Election April 5, 2011 Official Canvass



CITY OF CENTRALIA

Mary Rakers

Mary Rakers Clinton County Clerk

C CENTRALIA FOR MAYOR (Vote For ONE)

	Registered Voters	Ballots Cast	Turnout	VERNELL BURRIS	TOM ASHBY	BECKY AULT	
BROOKSIDE 1	137	8	5.84%	0	4	4	
BROOKSIDE 2	363	69	19.01%	4	43	22	
BROOKSIDE 3	154	32	20.78%	0	19	13	
BROOKSIDE 4	446	169	37.89%	1	92	75	
BROOKSIDE 5	548	136	24.82%	3	73	59	
BROOKSIDE							
TOWNSHIP TOTALS	1648	414	25.12%	8	231	173	
CLINTON COUNTY							
TOTALS	1648	414	25.12%	8	231	173	
TOTALS	1648	414	25.12%	8	231	173	

C CENTRALIA FOR CITY COUNCILMAN (Vote For TWO)

	Registered Voters	Ballots Cast	Turnout	BRIAN MILLER	WARREN DAVID BROWNING	DAVID SAUER	WILLIAM C. (BILL) SMITH	LOUIS B. KALERT	SCOTT KALKBRENNER	
BROOKSIDE 1	137	8	5.84%	2	3	5	3	2	0	
BROOKSIDE 2	363	69	19.01%	13	13	36	33	22	6	
BROOKSIDE 3	154	32	20.78%	3	4	26	16	8	2	
BROOKSIDE 4	446	169	37.89%	30	43	97	73	56	8	
BROOKSIDE 5	548	136	24.82%	21	24	82	47	52	9	
BROOKSIDE TOWNSHIP TOTALS	1648	414	25.12%	69	87	246	172	140	25	
CLINTON COUNTY TOTALS	1648	414	25.12%	69	87	246	172	140	25	
TOTALS	1648	414	25.12%	69	87	246	172	140	25	

C CENTRALIA

FOR CITY COUNCILMAN UNEXPIRED 2-YEAR TERM (Vote For ONE)

	Registered Voters	Ballots Cast	Turnout	MARVA BLEDSOE	DOUG KRUTSINGER
BROOKSIDE 1	137	8	5.84%	3	4
BROOKSIDE 2	363	69	19.01%	15	48
BROOKSIDE 3	154	32	20.78%	9	23
BROOKSIDE 4	446	169	37.89%	52	107
BROOKSIDE 5	548	136	24.82%	45	87
BROOKSIDE TOWNSHIP TOTALS	1648	414	25.12%	124	269
CLINTON COUNTY TOTALS	1648	414	25.12%	124	269
TOTALS	1648	414	25.12%	124	269

STATE OF ILLINOIS COUNTY OF CLINTON

C CENTRALIA

I, Mary Rakers, Clinton County Clerk, do hereby certify that the above is a correct copy of the Canvass of votes cast at the Consolidated Election held in Clinton County on Tuesday, April 5, 2011. This canvass was made by the County Canvassing Board of Clinton County and is now on file in my office.

1 Jan Kers íα

Dated: Thursday, April 21, 2011

Consolidated Election April 5, 2011 Official Canvass



CITY OF CARLYLE

Mary Rakers

Mary Rakers Clinton County Clerk

C CARLYLE WD 1 FOR ALDERMAN WARD ONE (Vote For ONE)

	Registered Voters	Ballots Cast	Turnout	BRADLEY S. HOFFMAN SR. (INDEPENDENT)	BRENDA JOHNSON (INDEPENDENT)	
CARLYLE 1	548	133	24.27%	57	75	
CARLYLE TOWNSHIP TOTALS	548	133	24.27%	57	75	
CLINTON COUNTY TOTALS	548	133	24.27%	57	75	
TOTALS	548	133	24.27%	57	75	

STATE OF ILLINOIS COUNTY OF CLINTON

C CARLYLE WD 1

I, Mary Rakers, Clinton County Clerk, do hereby certify that the above is a correct copy of the Canvass of votes cast at the Consolidated Election held in Clinton County on Tuesday, April 5, 2011. This canvass was made by the County Canvassing Board of Clinton County and is now on file in my office.

rlan Kers íα

Dated: Thursday, April 21, 2011

Consolidated Election April 5, 2011 Official Canvass



CITY OF CARLYLE

Mary Rakers

Mary Rakers Clinton County Clerk

C CARLYLE WD 2 FOR ALDERMAN WARD TWO (Vote For ONE)

	Registered Voters	Ballots Cast	Turnout	DONALD R. PEREZ (INDEPENDENT)	KARLA CAPLINGER (INDEPENDENT)
RLYLE 2	Be 668	68 175	۲ 26.20%	<u>94</u>	7 7
CARLYLE TOWNSHIP TOTALS	668	175	26.20%	94	79
CLINTON COUNTY TOTALS	668	175	26.20%	94	79
TOTALS	668	175	26.20%	94	79

STATE OF ILLINOIS COUNTY OF CLINTON

C CARLYLE WD 2

I, Mary Rakers, Clinton County Clerk, do hereby certify that the above is a correct copy of the Canvass of votes cast at the Consolidated Election held in Clinton County on Tuesday, April 5, 2011. This canvass was made by the County Canvassing Board of Clinton County and is now on file in my office.

rlan Kers íα

Dated: Thursday, April 21, 2011

Consolidated Election April 5, 2011 Official Canvass



CITY OF CARLYLE

Mary Rakers

Mary Rakers Clinton County Clerk

C CARLYLE WD 3 FOR ALDERMAN WARD THREE (Vote For ONE)

	Registered Voters	Ballots Cast	Turnout	JEFFREY A. TAYLOR (INDEPENDENT)	TRENT PURCELL (INDEPENDENT)
CARLYLE 3	608	202	33.22%	111	81
CARLYLE TOWNSHIP TOTALS	608	202	33.22%	111	81
CLINTON COUNTY					
TOTALS	608	202	33.22%	111	81
TOTALS	608	202	33.22%	111	81

STATE OF ILLINOIS COUNTY OF CLINTON

C CARLYLE WD 3

I, Mary Rakers, Clinton County Clerk, do hereby certify that the above is a correct copy of the Canvass of votes cast at the Consolidated Election held in Clinton County on Tuesday, April 5, 2011. This canvass was made by the County Canvassing Board of Clinton County and is now on file in my office.

rlan Kers íα

Dated: Thursday, April 21, 2011

Consolidated Election April 5, 2011 Official Canvass



CITY OF CARLYLE

Mary Rakers

Mary Rakers Clinton County Clerk

C CARLYLE WD 4 FOR ALDERMAN WARD FOUR (Vote For ONE)

	Registered Voters	Ballots Cast	Turnout	BRADLEY L. BARACKMAN (INDEPENDENT)	JEREMY A. WEH (INDEPENDENT)
WADE 1	10	1	10.00%	0	1
WADE TOWNSHIP TOTALS	10	1	10.00%	0	1
CARLYLE 4	596	125	20.97%	39	82
CARLYLE TOWNSHIP TOTALS	596	125	20.97%	39	82
CLINTON COUNTY TOTALS	606	126	20.79%	39	83
TOTALS	606	126	20.79%	39	83

STATE OF ILLINOIS COUNTY OF CLINTON

C CARLYLE WD 4

I, Mary Rakers, Clinton County Clerk, do hereby certify that the above is a correct copy of the Canvass of votes cast at the Consolidated Election held in Clinton County on Tuesday, April 5, 2011. This canvass was made by the County Canvassing Board of Clinton County and is now on file in my office.

rlan Kers íα

Dated: Thursday, April 21, 2011

Consolidated Election April 5, 2011 Official Canvass



CITY OF TRENTON

Mary Rakers

Mary Rakers Clinton County Clerk

	Registered Voters	Ballots Cast	Turnout	SCOTT M. WESTBROOK (INDEPENDENT)
UGAR CREEK 4	746	20 179	23.99%	<u>රූ උ</u> 140
SUGAR CREEK TOWNSHIP TOTALS	746	179	23.99%	140
CLINTON COUNTY TOTALS	746	179	23.99%	140
TOTALS	746	179	23.99%	140

STATE OF ILLINOIS COUNTY OF CLINTON

C TRENTON WD 1

I, Mary Rakers, Clinton County Clerk, do hereby certify that the above is a correct copy of the Canvass of votes cast at the Consolidated Election held in Clinton County on Tuesday, April 5, 2011. This canvass was made by the County Canvassing Board of Clinton County and is now on file in my office.

1 Jan Kers ía.

Dated: Thursday, April 21, 2011



CITY OF TRENTON

Mary Rakers

Mary Rakers Clinton County Clerk

C TRENTON WD 2 FOR ALDERMAN WARD TWO (Vote For ONE)

	Registered Voters	Ballots Cast	Turnout	DAN KOHLBRECHER (INDEPENDENT)
	Registered		Turnout	
SUGAR CREEK 2	614	155	25.24%	122
SUGAR CREEK TOWNSHIP TOTALS	614	155	25.24%	122
CLINTON COUNTY TOTALS	614	155	25.24%	122
TOTALS				

STATE OF ILLINOIS COUNTY OF CLINTON

C TRENTON WD 2

I, Mary Rakers, Clinton County Clerk, do hereby certify that the above is a correct copy of the Canvass of votes cast at the Consolidated Election held in Clinton County on Tuesday, April 5, 2011. This canvass was made by the County Canvassing Board of Clinton County and is now on file in my office.

1 Jan Kers ía.

Dated: Thursday, April 21, 2011



CITY OF TRENTON

Mary Rakers

Mary Rakers Clinton County Clerk

C TRENTON WD 3 FOR ALDERMAN WARD THREE (Vote For ONE)

	Registered Voters	Ballots Cast	Turnout	SCOTT MOHME (INDEPENDENT)	
SUGAR CREEK 3	562	84	14.95%	69	
SUGAR CREEK TOWNSHIP TOTALS	562	84	14.95%	69	
CLINTON COUNTY					
TOTALS	562	84	14.95%	69	
TOTALS	562	84	14.95%	69	

STATE OF ILLINOIS COUNTY OF CLINTON

C TRENTON WD 3

I, Mary Rakers, Clinton County Clerk, do hereby certify that the above is a correct copy of the Canvass of votes cast at the Consolidated Election held in Clinton County on Tuesday, April 5, 2011. This canvass was made by the County Canvassing Board of Clinton County and is now on file in my office.

1 Jan Kers ía.

Dated: Thursday, April 21, 2011



CITY OF WAMAC

Mary Rakers

Mary Rakers Clinton County Clerk

C WAMAC WD 2 FOR ALDERMAN WARD TWO (Vote For ONE)

	Registered Voters	Ballots Cast	Turnout	CURTIS CARPENTER (INDEPENDENT)
	Registered		Turnout	
BROOKSIDE 3	339	20	5.90%	14
BROOKSIDE TOWNSHIP TOTALS	339	20	5.90%	14
CLINTON COUNTY				
TOTALS	339	20	5.90%	14
TOTALS	339	20	5.90%	14

C WAMAC WD 2 FOR ALDERMAN UNEXPIRED 2-YEAR TERM (Vote For ONE)

	Registered Voters	Ballots Cast	Turnout	NORMAN D. FAULKNER (INDEPENDENT)	
BROOKSIDE 3	339	20	5.90%	17	
BROOKSIDE TOWNSHIP TOTALS	339	20	5.90%	17	
CLINTON COUNTY TOTALS	339	20	5.90%	17	
TOTALS	339	20	5.90%	17	

STATE OF ILLINOIS COUNTY OF CLINTON

C WAMAC WD 2

I, Mary Rakers, Clinton County Clerk, do hereby certify that the above is a correct copy of the Canvass of votes cast at the Consolidated Election held in Clinton County on Tuesday, April 5, 2011. This canvass was made by the County Canvassing Board of Clinton County and is now on file in my office.

rlan Kers íα

Dated: Thursday, April 21, 2011



VILLAGE OF ALBERS

Mary Rakers

Mary Rakers Clinton County Clerk

	Registered Voters	Ballots Cast	Turnout	DENNIS BEHRMANN (INDEPENDENT)	MICHAEL W. MCDERMID (INDEPENDENT)	SCOTT T. ATHMER (INDEPENDENT)	
LOOKINGGLASS 4	789	110	13.94%	92	79	90	
LOOKINGGLASS TOWNSHIP TOTALS	789	110	13.94%	92	79	90	
CLINTON COUNTY TOTALS	789	110	13.94%	92	79	90	
TOTALS	789	110	13.94%	92	79	90	

STATE OF ILLINOIS COUNTY OF CLINTON

V ALBERS

I, Mary Rakers, Clinton County Clerk, do hereby certify that the above is a correct copy of the Canvass of votes cast at the Consolidated Election held in Clinton County on Tuesday, April 5, 2011. This canvass was made by the County Canvassing Board of Clinton County and is now on file in my office.

r Jan Kers ía

Dated: Thursday, April 21, 2011



VILLAGE OF AVISTON

Mary Rakers

Mary Rakers Clinton County Clerk

	Registered Voters	Ballots Cast	Turnout	GERARD "GARY" LITTEKEN (INDEPENDENT)	ALLAN BILLHARTZ (INDEPENDENT)	MICHAEL KAMPWERTH (INDEPENDENT)	
SUGAR CREEK 1	689	71	10.30%	52	57	64	
SUGAR CREEK 5	624	52	8.33%	31	36	40	
SUGAR CREEK TOWNSHIP TOTALS	1313	123	9.37%	83	93	104	
CLINTON COUNTY TOTALS	1313	123	9.37%	83	93	104	
TOTALS	1313	123	9.37%	83	93	104	

STATE OF ILLINOIS COUNTY OF CLINTON

V AVISTON

I, Mary Rakers, Clinton County Clerk, do hereby certify that the above is a correct copy of the Canvass of votes cast at the Consolidated Election held in Clinton County on Tuesday, April 5, 2011. This canvass was made by the County Canvassing Board of Clinton County and is now on file in my office.

1 Jan Kers íα

Dated: Thursday, April 21, 2011



VILLAGE OF BARTELSO

Mary Rakers

Mary Rakers Clinton County Clerk

	Registered Voters	Ballots Cast	Turnout	STEVEN D. HUEGEN (INDEPENDENT)	DANIEL E. WINKELER (INDEPENDENT)	WILLIAM FRANK KENNEDY (INDEPENDENT)	
SANTA FE	467	67	14.35%	52	54	52	
SANTA FE TOWNSHIP TOTALS	467	67	14.35%	52	54	52	
CLINTON COUNTY TOTALS	467	67	14.35%	52	54	52	
TOTALS	467	67	14.35%	52	54	52	

STATE OF ILLINOIS COUNTY OF CLINTON

V BARTELSO

I, Mary Rakers, Clinton County Clerk, do hereby certify that the above is a correct copy of the Canvass of votes cast at the Consolidated Election held in Clinton County on Tuesday, April 5, 2011. This canvass was made by the County Canvassing Board of Clinton County and is now on file in my office.

1 Jan Kers ía.

Dated: Thursday, April 21, 2011



VILLAGE OF BECKEMEYER

Mary Rakers

Mary Rakers Clinton County Clerk

	Registered Voters	Ballots Cast	Turnout	JOSH MENSING (INDEPENDENT)
WADE 1	235	20	F 8.51%	<u>95</u> 19
WADE 2		28		
WADE 2	517	28	5.42%	25
WADE TOWNSHIP				
TOTALS	752	48	6.38%	44
CLINTON COUNTY				
TOTALS	752	48	6.38%	44
TOTALS	752	48	6.38%	44

STATE OF ILLINOIS COUNTY OF CLINTON

V BECKEMEYER

I, Mary Rakers, Clinton County Clerk, do hereby certify that the above is a correct copy of the Canvass of votes cast at the Consolidated Election held in Clinton County on Tuesday, April 5, 2011. This canvass was made by the County Canvassing Board of Clinton County and is now on file in my office.

1 Jan Kers ía.

Dated: Thursday, April 21, 2011



VILLAGE OF DAMIANSVILLE

Mary Rakers

Mary Rakers Clinton County Clerk

	Registered Voters	Ballots Cast	Turnout	RONALD G. ARENTSEN (INDEPENDENT)	
LOOKINGGLASS 5	354	77	21.75%	71	
LOOKINGGLASS TOWNSHIP TOTALS	354	77	21.75%	71	
CLINTON COUNTY					
TOTALS	354	77	21.75%	71	
TOTALS	354	77	21.75%	71	

STATE OF ILLINOIS COUNTY OF CLINTON

V DAMIANSVILLE

I, Mary Rakers, Clinton County Clerk, do hereby certify that the above is a correct copy of the Canvass of votes cast at the Consolidated Election held in Clinton County on Tuesday, April 5, 2011. This canvass was made by the County Canvassing Board of Clinton County and is now on file in my office.

rlan Kers íα

Dated: Thursday, April 21, 2011



VILLAGE OF GERMANTOWN

Mary Rakers

Mary Rakers Clinton County Clerk

	Registered Voters	Ballots Cast	Turnout	JERALD R. SCHROEDER (INDEPENDENT)	ROBERT SHANE BOWEN (INDEPENDENT)	KEN BRAUER (INDEPENDENT)	
GERMANTOWN 1	530	85	16.04%	76	53	72	
GERMANTOWN 2	370	40	10.81%	35	22	35	
GERMANTOWN TOWNSHIP TOTALS	900	125	13.89%	111	75	107	
CLINTON COUNTY TOTALS	900	125	13.89%	111	75	107	
TOTALS	900	125	13.89%	111	75	107	

STATE OF ILLINOIS COUNTY OF CLINTON

V GERMANTOWN

I, Mary Rakers, Clinton County Clerk, do hereby certify that the above is a correct copy of the Canvass of votes cast at the Consolidated Election held in Clinton County on Tuesday, April 5, 2011. This canvass was made by the County Canvassing Board of Clinton County and is now on file in my office.

1 Jan Kers ía.

Dated: Thursday, April 21, 2011



VILLAGE OF HOFFMAN

Mary Rakers

Mary Rakers Clinton County Clerk

	Registered Voters	Ballots Cast	Turnout	ROBERT J. NOWAK (INDEPENDENT)	JAIME L. SPITTLER (INDEPENDENT)	JASON M. HERZING (INDEPENDENT)	
LAKE 1	374	76	20.32%	56	64	48	
LAKE TOWNSHIP TOTALS	374	76	20.32%	56	64	48	
CLINTON COUNTY TOTALS	374	76	20.32%	56	64	48	
TOTALS	374	76	20.32%	56	64	48	

V HOFFMAN FOR VILLAGE PRESIDENT (Vote For ONE)

	Registered Voters	Ballots Cast	Turnout	WILLIAM A. GUILE (INDEPENDENT)
AKE 1	374	ద 76	۲ 20.32%	<u>> £</u> 58
LAKE TOWNSHIP				
TOTALS	374	76	20.32%	58
CLINTON COUNTY				
TOTALS	374	76	20.32%	58
TOTALS	374	76	20.32%	58

	Registered Voters	Ballots Cast	Turnout	TONI M. GUILE (INDEPENDENT)	JULIE A. BELCHER (INDEPENDENT)	
LAKE 1	374	76	20.32%	27	48	
LAKE TOWNSHIP TOTALS	374	76	20.32%	27	48	
CLINTON COUNTY TOTALS	374	76	20.32%	27	48	
TOTALS	374	76	20.32%	27	48	

STATE OF ILLINOIS COUNTY OF CLINTON

V HOFFMAN

I, Mary Rakers, Clinton County Clerk, do hereby certify that the above is a correct copy of the Canvass of votes cast at the Consolidated Election held in Clinton County on Tuesday, April 5, 2011. This canvass was made by the County Canvassing Board of Clinton County and is now on file in my office.

1 Jan Kers ía.

Dated: Thursday, April 21, 2011



VILLAGE OF HUEY

Mary Rakers

Mary Rakers Clinton County Clerk

V HUEY FOR VILLAGE PRESIDENT UNEXPIRED 2-YEAR TERM (Vote For ONE)

	Registered Voters	Ballots Cast	Turnout	BRIAN JONES (INDEPENDENT)
	129	21	16.28%	21
TOTALS	129	21	16.28%	21
CLINTON COUNTY				
TOTALS	129	21	16.28%	21
TOTALS	129	21	16.28%	21

V HUEY FOR VILLAGE TRUSTEE (Vote For THREE)

	Registered Voters	Ballots Cast	Turnout	DONALD ARBAN (INDEPENDENT)	BRIAN JANSEN (INDEPENDENT)	LARRY MORGAN (INDEPENDENT)	
CLEMENT	129	21	16.28%	16	18	19	
CLEMENT TOWNSHIP TOTALS	129	21	16.28%	16	18	19	
CLINTON COUNTY TOTALS	129	21	16.28%	16	18	19	
TOTALS	129	21	16.28%	16	18	19	

STATE OF ILLINOIS COUNTY OF CLINTON

V HUEY

I, Mary Rakers, Clinton County Clerk, do hereby certify that the above is a correct copy of the Canvass of votes cast at the Consolidated Election held in Clinton County on Tuesday, April 5, 2011. This canvass was made by the County Canvassing Board of Clinton County and is now on file in my office.

r Jan Kers ía

Dated: Thursday, April 21, 2011



VILLAGE OF KEYESPORT

Mary Rakers

Mary Rakers Clinton County Clerk

	Registered Voters	Ballots Cast	Turnout	JOHN TUTZA, SR. (INDEPENDENT)	STELLA MOORING (INDEPENDENT)	BILL SMITH (INDEPENDENT)	LINDA J. SMITH (INDEPENDENT)	
IRISHTOWN 1	160	41	25.63%	23	29	10	23	3
IRISHTOWN TOWNSHIP TOTALS	160	41	25.63%	23	29	10	23	3
CLINTON COUNTY TOTALS	160	41	25.63%	23	29	10	23	3
TAMALCO 2	147	37	25.17%	25	21	17	18	
TAMALCO TOTALS	147	37	25.17%	25	21	17	18	3
BOND COUNTY TOTALS	147	37	25.17%	25	21	17	18	3
TOTALS	307	78	25.41%	48	50	27	41	L

STATE OF ILLINOIS COUNTY OF CLINTON

V KEYESPORT

I, Mary Rakers, Clinton County Clerk, do hereby certify that the above is a correct copy of the Canvass of votes cast at the Consolidated Election held in Clinton County on Tuesday, April 5, 2011. This canvass was made by the County Canvassing Board of Clinton County and is now on file in my office.

1 Jan Kers ía.

Dated: Thursday, April 21, 2011



VILLAGE OF NEW BADEN

Mary Rakers

Mary Rakers Clinton County Clerk

V NEW BADEN FOR LIBRARY DIRECTOR (Vote For THREE)

	Voters			MALINA	юот
	Registered Voters	Ballots Cast	Turnout	PATRICIA J. M	JOANNE I. STROOT
LOOKINGGLASS 1	1095	50	4.57%	29	38
LOOKINGGLASS 2	469	23	4.90%	14	16
LOOKINGGLASS 6	609	16	2.63%	13	11
LOOKINGGLASS TOWNSHIP TOTALS	2173	89	4.10%	56	65
CLINTON COUNTY TOTALS	2173	89	4.10%	56	65
MASCOUTAH 1	178	4	2.25%	3	2
MASCOUTAH 4	1	0	0.00%	0	0
MASCOUTAH TOWNSHIP TOTALS	179	4	2.23%	3	2
ST. CLAIR COUNTY TOTALS	179	4	2.23%	3	2
TOTALS	2352	93	3.95%	59	67

	Registered Voters	Cast	L	e. Malina Ident)	ROBERT D. NIELSEN (INDEPENDENT)
	Registe	Ballots Cast	Turnout	WILLIAM E. MA (INDEPENDENT)	ROBERT D. NIEI (INDEPENDENT)
LOOKINGGLASS 1	1095	50	4.57%	33	41
LOOKINGGLASS 2	469	23	4.90%	13	14
LOOKINGGLASS 6	609	16	2.63%	13	10
LOOKINGGLASS TOWNSHIP TOTALS	2173	89	4.10%	59	65
CLINTON COUNTY TOTALS	2173	89	4.10%	59	65
MASCOUTAH 1	178	4	2.25%	3	2
MASCOUTAH 4	1	0	0.00%	0	0
MASCOUTAH					
TOWNSHIP TOTALS	179	4	2.23%	3	2
ST. CLAIR COUNTY					
TOTALS	179	4	2.23%	3	2
TOTALS	2352	93	3.95%	62	67

STATE OF ILLINOIS COUNTY OF CLINTON

V NEW BADEN

I, Mary Rakers, Clinton County Clerk, do hereby certify that the above is a correct copy of the Canvass of votes cast at the Consolidated Election held in Clinton County on Tuesday, April 5, 2011. This canvass was made by the County Canvassing Board of Clinton County and is now on file in my office.

1 Jan Kers ía.

Dated: Thursday, April 21, 2011



GERMANTOWN PARK DISTRICT

Mary Rakers

Mary Rakers Clinton County Clerk

GERMANTOWN PARK DIST

FOR PARK TRUSTEE TO SERVE A FULL 4-YEAR TERM (Vote For TWO)

	Registered Voters	Ballots Cast	Turnout	CHARLES J. HUELSMANN	јони аттаwаү	
GERMANTOWN 1	533	86	16.14%	74	70	
GERMANTOWN 2	372	40	10.75%	36	37	
GERMANTOWN TOWNSHIP TOTALS	905	126	13.92%	110	107	
CLINTON COUNTY TOTALS	905	126	13.92%	110	107	
TOTALS	905	126	13.92%	110	107	

STATE OF ILLINOIS COUNTY OF CLINTON

GERMANTOWN PARK DIST

I, Mary Rakers, Clinton County Clerk, do hereby certify that the above is a correct copy of the Canvass of votes cast at the Consolidated Election held in Clinton County on Tuesday, April 5, 2011. This canvass was made by the County Canvassing Board of Clinton County and is now on file in my office.

1 Jan Kers ía.

Dated: Thursday, April 21, 2011



CENTRALIA REGIONAL LIBRARY DISTRICT

Mary Rakers

Mary Rakers Clinton County Clerk

CENTRALIA LIBRARY

FOR LIBRARY TRUSTEE TO SERVE A FULL 6-YEAR TERM (Vote For TWO)

	Registered Voters	Ballots Cast	Turnout	MIKE LOOMIS	JANE PACEY
LAKE 1	374	76	20.32%	46	53
LAKE TOWNSHIP TOTALS	374	76	20.32%	46	53
BROOKSIDE 1	481	73	15.18%	55	49
BROOKSIDE 2	405	70	17.28%	49	46
BROOKSIDE 3	599	62	10.35%	47	38
BROOKSIDE 4	460	170	36.96%	117	117
BROOKSIDE 5	660	144	21.82%	105	94
BROOKSIDE TOWNSHIP TOTALS	2605	519	19.92%	373	344
CLINTON COUNTY TOTALS	2979	595	19.97%	419	397
TOTALS	2979	595	19.97%	419	397

STATE OF ILLINOIS COUNTY OF CLINTON

CENTRALIA LIBRARY

I, Mary Rakers, Clinton County Clerk, do hereby certify that the above is a correct copy of the Canvass of votes cast at the Consolidated Election held in Clinton County on Tuesday, April 5, 2011. This canvass was made by the County Canvassing Board of Clinton County and is now on file in my office.

rlan Kers íα

Dated: Thursday, April 21, 2011



GERMANTOWN LIBRARY DISTRICT

Mary Rakers

Mary Rakers Clinton County Clerk

GERMANTOWN LIB DIST

FOR LIBRARY TRUSTEE TO SERVE A FULL 4-YEAR TERM (Vote For FOUR)

	Registered Voters	Ballots Cast	Turnout	REBECCA BECKMANN	BRENDA A. THEISING	JENNIFER ADES ARENTSEN	JOAN GEBKE	
BREESE 2	34	2	5.88%	0	1	0	1	
BREESE TOWNSHIP TOTALS	34	2	5.88%	0	1	0	1	
GERMANTOWN 1	842	106	12.59%	86	89	83	85	
GERMANTOWN 2	545	51	9.36%	36	43	33	35	
GERMANTOWN TOWNSHIP TOTALS	1387	157	11.32%	122	132	116	120	
CLINTON COUNTY TOTALS TOTALS	1421	159 159	11.19% 11.19%	122 122	133 133	116 116	121 121	

STATE OF ILLINOIS COUNTY OF CLINTON

GERMANTOWN LIB DIST

I, Mary Rakers, Clinton County Clerk, do hereby certify that the above is a correct copy of the Canvass of votes cast at the Consolidated Election held in Clinton County on Tuesday, April 5, 2011. This canvass was made by the County Canvassing Board of Clinton County and is now on file in my office.

rlan Kers ía.

Dated: Thursday, April 21, 2011



REGIONAL BOARD

Mary Rakers

Mary Rakers Clinton County Clerk

RGB - CN-MA-WH

	Voters			, JR.	
	Registered Voters	Ballots Cast	Turnout	RALPH HABBE, JR.	JOHN KRUEP
ST ROSE 1	768	2 9	<u>⊢</u> 3.78%	2	<u> </u>
ST ROSE 2	295	12	4.07%	7	11
	200	14	1.0770	,	
ST ROSE TOWNSHIP TOTALS	1063	41	3.86%	21	37
WHEATFIELD	397	31	7.81%	22	27
WHEATFIELD		••	-		
TOWNSHIP TOTALS	397	31	7.81%	22	27
IRISHTOWN 1	551	81	14.70%	21	60
IRISHTOWN 2	280	14	5.00%	1	9
IRISHTOWN					
TOWNSHIP TOTALS	831	95	11.43%	22	69
EAST FORK	304	38	12.50%	16	34
	304	30	12.30/0	10	34
EAST FORK					
TOWNSHIP TOTALS	204	20	13 500/	10	34
TOWINGHIP TOTALS	304	38	12.50%	16	34
SUGAR CREEK 1	304 846	38 90	12.50% 10.64%	37	34 77
SUGAR CREEK 1	846	90	10.64%	37	77
SUGAR CREEK 1 SUGAR CREEK 2	846 1101	90 165	10.64% 14.99%	37 74	77 136
SUGAR CREEK 1 SUGAR CREEK 2 SUGAR CREEK 3 SUGAR CREEK 4	846 1101 797 851	90 165 94 180	10.64% 14.99% 11.79% 21.15%	37 74 48 74	77 136 74 142
SUGAR CREEK 1 SUGAR CREEK 2 SUGAR CREEK 3	846 1101 797	90 165 94	10.64% 14.99% 11.79%	37 74 48	77 136 74
SUGAR CREEK 1 SUGAR CREEK 2 SUGAR CREEK 3 SUGAR CREEK 4 SUGAR CREEK 5 SUGAR CREEK	846 1101 797 851 804	90 165 94 180 65	10.64% 14.99% 11.79% 21.15% 8.08%	37 74 48 74 27	77 136 74 142 56
SUGAR CREEK 1 SUGAR CREEK 2 SUGAR CREEK 3 SUGAR CREEK 4 SUGAR CREEK 5	846 1101 797 851	90 165 94 180	10.64% 14.99% 11.79% 21.15%	37 74 48 74	77 136 74 142
SUGAR CREEK 1 SUGAR CREEK 2 SUGAR CREEK 3 SUGAR CREEK 4 SUGAR CREEK 5 SUGAR CREEK	846 1101 797 851 804	90 165 94 180 65	10.64% 14.99% 11.79% 21.15% 8.08%	37 74 48 74 27	77 136 74 142 56
SUGAR CREEK 1 SUGAR CREEK 2 SUGAR CREEK 3 SUGAR CREEK 4 SUGAR CREEK 5 SUGAR CREEK TOWNSHIP TOTALS	846 1101 797 851 804 4399	90 165 94 180 65 594	10.64% 14.99% 11.79% 21.15% 8.08% 13.50%	37 74 48 74 27 260	77 136 74 142 56 485
SUGAR CREEK 1 SUGAR CREEK 2 SUGAR CREEK 3 SUGAR CREEK 4 SUGAR CREEK 5 SUGAR CREEK TOWNSHIP TOTALS BREESE 1	846 1101 797 851 804 4399 931	90 165 94 180 65 594 100	10.64% 14.99% 11.79% 21.15% 8.08% 13.50% 10.74%	37 74 48 74 27 260 29	77 136 74 142 56 485 83
SUGAR CREEK 1 SUGAR CREEK 2 SUGAR CREEK 3 SUGAR CREEK 4 SUGAR CREEK 5 SUGAR CREEK TOWNSHIP TOTALS BREESE 1 BREESE 2	846 1101 797 851 804 4399 931 938	90 165 94 180 65 594 100 56	10.64% 14.99% 11.79% 21.15% 8.08% 13.50% 10.74% 5.97%	37 74 48 74 27 260 29 24	77 136 74 142 56 485 83 54
SUGAR CREEK 1 SUGAR CREEK 2 SUGAR CREEK 3 SUGAR CREEK 4 SUGAR CREEK 5 SUGAR CREEK TOWNSHIP TOTALS BREESE 1 BREESE 2 BREESE 3	846 1101 797 851 804 4399 931 938 1094	90 165 94 180 65 594 100 56 92	10.64% 14.99% 11.79% 21.15% 8.08% 13.50% 10.74% 5.97% 8.41%	37 74 48 74 27 260 29 24 30	77 136 74 142 56 485 83 54 78
SUGAR CREEK 1 SUGAR CREEK 2 SUGAR CREEK 3 SUGAR CREEK 4 SUGAR CREEK 5 SUGAR CREEK TOWNSHIP TOTALS BREESE 1 BREESE 2 BREESE 3 BREESE 4 BREESE 4	846 1101 797 851 804 4399 931 938 1094 1093	90 165 94 180 65 594 100 56 92 66	10.64% 14.99% 11.79% 21.15% 8.08% 13.50% 10.74% 5.97% 8.41% 6.04%	37 74 48 74 27 260 29 24 30 19	77 136 74 142 56 485 83 54 78 55
SUGAR CREEK 1 SUGAR CREEK 2 SUGAR CREEK 3 SUGAR CREEK 4 SUGAR CREEK 5 SUGAR CREEK TOWNSHIP TOTALS BREESE 1 BREESE 2 BREESE 3 BREESE 4	846 1101 797 851 804 4399 931 938 1094	90 165 94 180 65 594 100 56 92	10.64% 14.99% 11.79% 21.15% 8.08% 13.50% 10.74% 5.97% 8.41%	37 74 48 74 27 260 29 24 30	77 136 74 142 56 485 83 54 78
SUGAR CREEK 1 SUGAR CREEK 2 SUGAR CREEK 3 SUGAR CREEK 4 SUGAR CREEK 5 SUGAR CREEK TOWNSHIP TOTALS BREESE 1 BREESE 2 BREESE 3 BREESE 4 BREESE 4	846 1101 797 851 804 4399 931 938 1094 1093	90 165 94 180 65 594 100 56 92 66	10.64% 14.99% 11.79% 21.15% 8.08% 13.50% 10.74% 5.97% 8.41% 6.04%	37 74 48 74 27 260 29 24 30 19	77 136 74 142 56 485 83 54 78 55
SUGAR CREEK 1 SUGAR CREEK 2 SUGAR CREEK 3 SUGAR CREEK 4 SUGAR CREEK 5 SUGAR CREEK TOWNSHIP TOTALS BREESE 1 BREESE 2 BREESE 3 BREESE 4 BREESE 4	846 1101 797 851 804 4399 931 938 1094 1093 4056	90 165 94 180 65 594 100 56 92 66 314	10.64% 14.99% 11.79% 21.15% 8.08% 13.50% 10.74% 5.97% 8.41% 6.04% 7.74%	37 74 48 74 27 260 29 24 30 19 102	77 136 74 142 56 485 83 54 78 55 270
SUGAR CREEK 1 SUGAR CREEK 2 SUGAR CREEK 3 SUGAR CREEK 4 SUGAR CREEK 5 SUGAR CREEK TOWNSHIP TOTALS BREESE 1 BREESE 2 BREESE 3 BREESE 4 BREESE 4 WADE 1 WADE 2	846 1101 797 851 804 4399 931 938 1094 1093 4056 519	90 165 94 180 65 594 100 56 92 66 314 36	10.64% 14.99% 11.79% 21.15% 8.08% 13.50% 10.74% 5.97% 8.41% 6.04% 7.74% 6.94%	37 74 48 74 27 260 29 24 30 19 102 14	77 136 74 142 56 485 83 54 78 55 270 29
SUGAR CREEK 1 SUGAR CREEK 2 SUGAR CREEK 3 SUGAR CREEK 4 SUGAR CREEK 5 SUGAR CREEK TOWNSHIP TOTALS BREESE 1 BREESE 2 BREESE 3 BREESE 4 BREESE 4 WADE 1 WADE 2 WADE TOWNSHIP	846 1101 797 851 804 4399 931 938 1094 1093 4056 519 772	90 165 94 180 65 594 100 56 92 66 314 36 46	10.64% 14.99% 21.15% 8.08% 13.50% 10.74% 5.97% 8.41% 6.04% 7.74% 6.94% 5.96%	37 74 48 74 27 260 29 24 30 19 102 14 17	77 136 74 142 56 485 83 54 78 55 270 29 38
SUGAR CREEK 1 SUGAR CREEK 2 SUGAR CREEK 3 SUGAR CREEK 4 SUGAR CREEK 5 SUGAR CREEK TOWNSHIP TOTALS BREESE 1 BREESE 2 BREESE 3 BREESE 4 BREESE 4 WADE 1 WADE 2	846 1101 797 851 804 4399 931 938 1094 1093 4056 519	90 165 94 180 65 594 100 56 92 66 314 36	10.64% 14.99% 11.79% 21.15% 8.08% 13.50% 10.74% 5.97% 8.41% 6.04% 7.74% 6.94%	37 74 48 74 27 260 29 24 30 19 102 14	77 136 74 142 56 485 83 54 78 55 270 29


RGB - CN-MA-WH

	d Voters	ist		HABBE, JR.	<u>e</u> .
	Registered Voters	Ballots Cast	Turnout	Ralph hab	John Kruep
CARLYLE 2	881	196	22.25%	52	162
CARLYLE 3	608	202	33.22%	53	159
CARLYLE 4	596	125	20.97%	27	103
	220	125	20.3170	21	102
CARLYLE TOWNSHIP					
TOTALS	2896	680	23.48%	166	552
CLEMENT	383	58	15.14%	22	50
CLEMENT TOWNSHIP					
TOTALS	383	58	15.14%	22	50
MERIDIAN	416	41	9.86%	17	32
MERIDIAN TOWNSHIP					
TOTALS	416	41	9.86%	17	32
LOOKINGGLASS 1	1108	51	4.60%	23	43
LOOKINGGLASS 2	559	26	4.65%	11	20
LOOKINGGLASS 3	268	18	6.72%	5	16
LOOKINGGLASS 4	964	120	12.45%	49	97
LOOKINGGLASS 5	551	97	17.60%	43	82
LOOKINGGLASS 6	1031	32	3.10%	19	30
LOOKINGGLASS					
TOWNSHIP TOTALS	4481	344	7.68%	150	288
GERMANTOWN 1	917	111	12.10%	56	93
GERMANTOWN 2	593	56	9.44%	22	44
GERMANTOWN					
TOWNSHIP TOTALS	1510	167	11.06%	78	137
SANTA FE	889	98	11.02%	41	80
SANTA FE TOWNSHIP TOTALS	889	98	11.02%	41	80
LAKE 1	566	96	16.96%	43	80
LAKE 2	151	9	5.96%	6	7
LAKE TOWNSHIP					
TOTALS	717	105	14.64%	49	87
BROOKSIDE 1	481	73	15.18%	33	62
BROOKSIDE 2	405	70	17.28%	30	52

RGB - CN-MA-WH

	Registered Voters	ast		HABBE, JR.	đ
	Registere	Ballots Cast	Turnout	ralph hae	JOHN KRUEP
BROOKSIDE 3	599	62	10.35%	35	54
BROOKSIDE 4	460	170	36.96%	82	139
BROOKSIDE 5	660	144	21.82%	60	111
BROOKSIDE	2005	F40	10.03%	240	
TOWNSHIP TOTALS	2605	519	19.92%	240	418
CLINTON COUNTY					
TOTALS	26238	3207	12.22%	1237	2633
BURGESS 1	70	6	8.57%	4	5
BOND COUNTY					
TOTALS	70	6	8.57%	4	5
BROOKSIDE 1	481	73	15.18%	33	62
BROOKSIDE 2	405	70	17.28%	30	52
BROOKSIDE 3	599	62	10.35%	35	54
BROOKSIDE 4	460	170	36.96%	82	139
BROOKSIDE 5	660	144	21.82%	60	111
	500	± · · ·	21.32/0		
CLAY COUNTY TOTALS	2605	519	19.92%	240	418
KASKASKIA 1	17	2	11.76%	0	0
KASKASKIA					
TOWNSHIP TOTALS	17	2	11.76%	0	0
LA CLEDE 1	505	95	18.81%	50	51
LA CLEDE 2	124	11	8.87%	5	7
LA CLEDE TOWNSHIP TOTALS	629	106	16.85%	55	58
LONE GROVE 1	490	98	20.00%	53	61
LONE GROVE					
TOWNSHIP TOTALS	490	98	20.00%	53	61
POPE 1	164	31	18.90%	13	21
POPE TOWNSHIP					
TOTALS	164	31	18.90%	13	21
-	104	91	_0.50/0	10	

RGB - CN-MA-WH



STATE OF ILLINOIS COUNTY OF CLINTON

RGB - CN-MA-WH

I, Mary Rakers, Clinton County Clerk, do hereby certify that the above is a correct copy of the Canvass of votes cast at the Consolidated Election held in Clinton County on Tuesday, April 5, 2011. This canvass was made by the County Canvassing Board of Clinton County and is now on file in my office.

rlan Kers íα

Dated: Thursday, April 21, 2011



BREESE ELEMENTARY SCHOOL DISTRICT NO. 12

Mary Rakers

Mary Rakers Clinton County Clerk

Consolidated Election Tuesday, April 05, 2011 Mary Rakers

Clinton County Clerk

BREESE SD 12

FOR MEMBERS OF THE BOARD OF EDUCATION TO SERVE AN UNEXPIRED 2-YEAR TERM (VOTE FOR A TOTAL OF ONE)

	Registered Voters	Ballots Cast	Turnout	TOWNSHIP 2N RANGE 3W (WADE) KENNETH KAULING
ST ROSE 1	37	0	0.00%	0
ST ROSE 2	94	3	3.19%	2
ST ROSE TOWNSHIP TOTALS WHEATFIELD	131 227	3 13	2.29% 5.73%	2 13
WHEATFIELD TOWNSHIP TOTALS	227	13	5.73%	13
BREESE 1	925	100	10.81%	74
BREESE 2	827	53	6.41%	41
BREESE 3	1094	92	8.41%	66
BREESE 4	998	61	6.11%	47
BREESE TOWNSHIP TOTALS	3844	306	7.96%	228
WADE 1	333	23	6.91%	19
WADE 2	671	36	5.37%	35
WADE TOWNSHIP TOTALS	1004	59	5.88%	54
SANTA FE	2	0	0.00%	0
SANTA FE TOWNSHIP TOTALS	2	0	0.00%	0
CLINTON COUNTY TOTALS	5208	381	7.32%	297
BURGESS 2	70	6	8.57%	5
BURGESS TOTALS	70	6	8.57%	5
BOND COUNTY TOTALS	70	~	0 - 70/	-
	70 5278	6 297	8.57%	302
TOTALS	5278	387	7.33%	302

Consolidated Election Tuesday, April 05, 2011

BREESE SD 12

FOR MEMBERS OF THE BOARD OF EDUCATION TO SERVE A FULL 4-YEAR TERM (VOTE FOR A TOTAL OF FOUR)

	Registered Voters	Ballots Cast	Turnout	Township 2n range 4w (breese) Dennis meier	LISA WISE	ANN YAUNCHES	MIKE MEYER	TOWNSHIP 2N RANGE 3W (WADE) KEN MCELROY
ST ROSE 1	37	0	0.00%	0	0	0	0	0
ST ROSE 2	94	3	3.19%	2	2	2	3	1
ST ROSE TOWNSHIP TOTALS WHEATFIELD	131 227	3 13	2.29% 5.73%	2 11	2 10	2 7	3 7	1 10
WHEATFIELD TOWNSHIP TOTALS	227	13	5.73%	11	10	7	7	10
BREESE 1	925	100	10.81%	67	74	59	60	36
BREESE 2	827	53	6.41%	34	39	39	35	15
BREESE 3	1094	92	8.41%	53	57	45	50	32
BREESE 4	998	61	6.11%	46	46	31	33	16
BREESE TOWNSHIP TOTALS	3844	306	7.96%	200	216	174	178	99
WADE 1	333	23	6.91%	15	16	7	12	19
WADE 2	671	36	5.37%	18	25	13	21	26
WADE TOWNSHIP TOTALS	1004	59	5.88%	33	41	20	33	45
SANTA FE	2	0	0.00%	0	0	0	0	0
SANTA FE TOWNSHIP TOTALS	2	0	0.00%	0	0	0	0	0
CLINTON COUNTY TOTALS	5208	381	7.32%	246	269	203	221	155
BURGESS 2	70	6	8.57%	5	6	3	3	4
BURGESS TOTALS	70	6	8.57%	5	6	3	3	4
BOND COUNTY TOTALS	70	6	8.57%	5	6	3	3	4
TOTALS	5278	387	7.33%	251	275	206	224	159

Mary Rakers

Clinton County Clerk

STATE OF ILLINOIS COUNTY OF CLINTON

BREESE SD 12

I, Mary Rakers, Clinton County Clerk, do hereby certify that the above is a correct copy of the Canvass of votes cast at the Consolidated Election held in Clinton County on Tuesday, April 5, 2011. This canvass was made by the County Canvassing Board of Clinton County and is now on file in my office.

1 Jan Kers íα

Dated: Thursday, April 21, 2011



ST. ROSE ELEMENTARY SCHOOL DISTRICT NO. 14AND15

Mary Rakers

Mary Rakers Clinton County Clerk

ST ROSE GSD 14-15

FOR MEMBERS OF THE BOARD OF EDUCATION TO SERVE A FULL 4-YEAR TERM (VOTE FOR THREE)

	oters			IANN	BEL	IANN
	Registered Voters	Ballots Cast	Turnout	karl klostermann	RICHARD J. KNEBEL	RHONDA FEHRMANN
ST ROSE 1	731	29	3.97%	26	26	27
ST ROSE 2	201	9	4.48%	8	8	8
ST ROSE TOWNSHIP						
TOTALS	932	38	4.08%	34	34	35
BREESE 4	23	0	0.00%	0	0	0
BREESE TOWNSHIP						
TOTALS	23	0	0.00%	0	0	0
CLINTON COUNTY						
TOTALS	955	38	3.98%	34	34	35
HELVETIA 01	0	0	0.00%	0	0	0
HELVETIA TOTALS	0	0	0.00%	0	0	0
MADISON COUNTY						
TOTALS	0	0	0.00%	0	0	0
TOTALS	955	38	3.98%	34	34	35

STATE OF ILLINOIS COUNTY OF CLINTON

ST ROSE GSD 14-15

I, Mary Rakers, Clinton County Clerk, do hereby certify that the above is a correct copy of the Canvass of votes cast at the Consolidated Election held in Clinton County on Tuesday, April 5, 2011. This canvass was made by the County Canvassing Board of Clinton County and is now on file in my office.

rlan Kers ía.

Dated: Thursday, April 21, 2011



AVISTON ELEMENTARY SCHOOL DISTRICT NO. 21

Mary Rakers

Mary Rakers Clinton County Clerk

AVISTON GSD 21

FOR MEMBERS OF THE BOARD OF EDUCATION TO SERVE A FULL 4-YEAR TERM (VOTE FOR THREE)

	ters			EVERSGERD		~		
	Registered Voters	Ballots Cast	Turnout	BRADLEY T. EVER	DOUGLAS A. ESS	JAMI M. RICHTER	KRISTI TOENNIES	
SUGAR CREEK 1	833	90	10.80%	66	66	46	67	
SUGAR CREEK 2	1	0	0.00%	0	0	0	0	
SUGAR CREEK 5	784	65	8.29%	50	53	32	47	
SUGAR CREEK TOWNSHIP TOTALS	1618	155	9.58%	116	119	78	114	
BREESE 1	6	0	0.00%	0	0	0	0	
BREESE 2	74	1	1.35%	1	1	1	0	
BREESE 4	72	5	6.94%	4	2	5	4	
BREESE TOWNSHIP				_				
TOTALS	152	6	3.95%	5	3	6	4	
CLINTON COUNTY								
TOTALS	1770	161	9.10%	121	122	84	118	
HELVETIA 01	0	0	0.00%	0	0	0	0	
HELVETIA TOTALS	0	0	0.00%	0	0	0	0	
MADISON COUNTY								
TOTALS	0	0	0.00%	0	0	0	0	
TOTALS	1770	161	9.10%	121	122	84	118	

STATE OF ILLINOIS COUNTY OF CLINTON

AVISTON GSD 21

I, Mary Rakers, Clinton County Clerk, do hereby certify that the above is a correct copy of the Canvass of votes cast at the Consolidated Election held in Clinton County on Tuesday, April 5, 2011. This canvass was made by the County Canvassing Board of Clinton County and is now on file in my office.

1 Jan Kers íα

Dated: Thursday, April 21, 2011



WILLOW GROVE ELEMENTARY SCHOOL DISTRICT NO. 46

Mary Rakers

Mary Rakers Clinton County Clerk

WILLOW GR SD 46

FOR MEMBERS OF THE BOARD OF EDUCATION TO SERVE A FULL 4-YEAR TERM (VOTE FOR FOUR)

	ters					JGE	
	Registered Voters	Ballots Cast	Turnout	CLAY BEAVER	JOHN TOEDTE	staci wooldridge	LISA METCALF
BROOKSIDE 1	298	39	13.09%	35	32	29	29
BROOKSIDE 2	183	27	14.75%	22	20	21	21
BROOKSIDE 3	223	37	16.59%	32	29	28	32
BROOKSIDE 4	370	136	36.76%	113	107	94	98
BROOKSIDE 5	134	6	4.48%	3	3	4	2
BROOKSIDE TOWNSHIP TOTALS	1208	245	20.28%	205	191	176	182
CLINTON COUNTY TOTALS	1208	245	20.28%	205	191	176	182
	1208 14	245 2	20.28% 14.29%	205 2	191 2	176 2	182 2
TOTALS							
TOTALS IRVINGTON 2 IRVINGTON	14	2	14.29%	2	2	2	2

STATE OF ILLINOIS COUNTY OF CLINTON

WILLOW GR SD 46

I, Mary Rakers, Clinton County Clerk, do hereby certify that the above is a correct copy of the Canvass of votes cast at the Consolidated Election held in Clinton County on Tuesday, April 5, 2011. This canvass was made by the County Canvassing Board of Clinton County and is now on file in my office.

rlan Kers íα

Dated: Thursday, April 21, 2011

Consolidated Election April 5, 2011 Official Canvass	
CLINTON CLINTON /Imimim -Imimim -Imimim -Imimim -Imimim -Imimim -Imimim	
BARTELSO SCHOOL DISTRICT NO. 57	
Dated: Thursday, April 21, 2011 Issued by: Mary Rakers	
Mary Rakers Clinton County Clerk	

BARTELSO GSD 57

FOR MEMBERS OF THE BOARD OF EDUCATION TO SERVE A FULL 4-YEAR TERM (VOTE FOR FOUR)

	Registered Voters	Ballots Cast	Turnout	TANYA KAMPWERTH	BRIAN PATTON	kurt seelhoefer	JILL (BECKER) DAUGHERTY	Keith wilken	
WADE 2	17	4	23.53%	3	3	1	4	2	
WADE TOWNSHIP TOTALS	17	4	23.53%	3	3	1	4	2	
GERMANTOWN 1	75	5	6.67%	5	5	5	3	1	
GERMANTOWN TOWNSHIP TOTALS	75	5	6.67%	5	5	5	3	1	
SANTA FE	765	92	12.03%	50	71	70	69	55	
SANTA FE TOWNSHIP TOTALS	765	92	12.03%	50	71	70	69	55	
CLINTON COUNTY TOTALS	857	101	11.79%	58	79	76	76	58	
TOTALS	857	101	11.79%	58	79	76	76	58	

STATE OF ILLINOIS COUNTY OF CLINTON

BARTELSO GSD 57

I, Mary Rakers, Clinton County Clerk, do hereby certify that the above is a correct copy of the Canvass of votes cast at the Consolidated Election held in Clinton County on Tuesday, April 5, 2011. This canvass was made by the County Canvassing Board of Clinton County and is now on file in my office.

1 Jan Kers ía.

Dated: Thursday, April 21, 2011



GERMANTOWN ELEMENTARY SCHOOL DISTRICT NO. 60

Mary Rakers

Mary Rakers Clinton County Clerk

GERMANTOWN GSD 60

Consolidated Election Tuesday, April 05, 2011 Mary Rakers Clinton County Clerk

FOR MEMBERS OF THE BOARD OF EDUCATION TO SERVE A FULL 4-YEAR TERM (VOTE FOR FOUR)

	Registered Voters	Ballots Cast	Turnout	MARK KOHNEN	JESSICA GEBKE	Jeff Lampe	DENISE HAAKE	GAIL M. THEISING	
BREESE 2	34	2	5.88%	0	2	1	0	1	
BREESE TOWNSHIP TOTALS	34	2	5.88%	0	2	1	0	1	
GERMANTOWN 1	842	106	12.59%	77	57	84	76	88	
GERMANTOWN 2	545	51	9.36%	34	33	41	33	42	
GERMANTOWN TOWNSHIP TOTALS	1387	157	11. 32 %	111	90	125	109	130	
CLINTON COUNTY TOTALS	1421	159	11.19%	111	92	126	109	131	
TOTALS	1421	159	11.19%	111	92	126	109	131	

STATE OF ILLINOIS COUNTY OF CLINTON

GERMANTOWN GSD 60

I, Mary Rakers, Clinton County Clerk, do hereby certify that the above is a correct copy of the Canvass of votes cast at the Consolidated Election held in Clinton County on Tuesday, April 5, 2011. This canvass was made by the County Canvassing Board of Clinton County and is now on file in my office.

1 Jan Kers ía.

Dated: Thursday, April 21, 2011



DAMIANSVILLE ELEMENTARY SCHOOL DISTRICT NO. 62

Mary Rakers

Mary Rakers Clinton County Clerk

DAMIANSVILLE GSD 62

FOR MEMBERS OF THE BOARD OF EDUCATION TO SERVE A FULL 4-YEAR TERM (VOTE FOR FOUR)

	Registered Voters	Ballots Cast	Turnout	CHRISTOPHER S. BRANDMEYER	DONNA GOEBEL	SUSAN LYNCH	DIANA L. JANSEN	MIKE CARAKER	
LOOKINGGLASS 2	6	0	0.00%	0	0	0	0	0	
LOOKINGGLASS 3	16	2	12.50%	2	0	0	2	0	
LOOKINGGLASS 4	3	0	0.00%	0	0	0	0	0	
LOOKINGGLASS 5	547	97	17.73%	87	76	78	41	69	
LOOKINGGLASS TOWNSHIP TOTALS	572	99	17.31%	89	76	78	43	69	
GERMANTOWN 1	0	0	0.00%	0	0	0	0	0	
GERMANTOWN 2	37	5	13.51%	4	5	3	2	5	
GERMANTOWN TOWNSHIP TOTALS	37	5	13.51%	4	5	3	2	5	
CLINTON COUNTY TOTALS	609	104	17.08%	93	81	81	45	74	
TOTALS	609	104	17.08%	93	81	81	45	74	

STATE OF ILLINOIS COUNTY OF CLINTON

DAMIANSVILLE GSD 62

I, Mary Rakers, Clinton County Clerk, do hereby certify that the above is a correct copy of the Canvass of votes cast at the Consolidated Election held in Clinton County on Tuesday, April 5, 2011. This canvass was made by the County Canvassing Board of Clinton County and is now on file in my office.

rlan Kers íα

Dated: Thursday, April 21, 2011



ALBERS ELEMENTARY SCHOOL DISTRICT NO. 63

Mary Rakers

Mary Rakers Clinton County Clerk

ALBERS GSD 63

FOR MEMBERS OF THE BOARD OF EDUCATION TO SERVE AN UNEXPIRED 2-YEAR TERM (VOTE FOR ONE)

	Registered Voters	s Cast	¥	DIDATE
	Regist	Ballots Cast	Turnout	NO CANDIDATE
SUGAR CREEK 5	14	0	0.00%	0
SUGAR CREEK				
TOWNSHIP TOTALS	14	0	0.00%	0
BREESE 2	3	0	0.00%	0
BREESE TOWNSHIP				
TOTALS	3	0	0.00%	0
LOOKINGGLASS 4	947	120	12.67%	0
LOOKINGGLASS				
TOWNSHIP TOTALS	947	120	12.67%	0
GERMANTOWN 2	11	0	0.00%	0
GERMANTOWN				
TOWNSHIP TOTALS	11	0	0.00%	0
CLINTON COUNTY TOTALS	975	120	12.31%	0

ALBERS GSD 63

FOR MEMBERS OF THE BOARD OF EDUCATION TO SERVE A FULL 4-YEAR TERM (VOTE FOR THREE)

	Registered Voters	Ballots Cast	Turnout	CRISSY TOENNIES	SEAN KENNEDY	BRENDA MORRIS	THOMAS BROECKLING	CHRISTOPHER BOYER	
SUGAR CREEK 5	14	0	0.00%	0	0	0	0	0	
SUGAR CREEK TOWNSHIP TOTALS	14	0	0.00%	0	0	0	0	0	
BREESE 2	3	0	0.00%	0	0	0	0	0	
BREESE TOWNSHIP TOTALS	3	0	0.00%	0	0	0	0	0	
LOOKINGGLASS 4	947	120	12.67%	74	81	59	89	25	
LOOKINGGLASS TOWNSHIP TOTALS	947	120	12.67%	74	81	59	89	25	
GERMANTOWN 2	11	0	0.00%	0	0	0	0	0	
GERMANTOWN TOWNSHIP TOTALS	11	0	0.00%	0	0	0	0	0	
CLINTON COUNTY TOTALS	975	120	12.31%	74	81	59	89	25	
TOTALS	975	120	12.31%	74	81	59	89	25	

STATE OF ILLINOIS COUNTY OF CLINTON

ALBERS GSD 63

I, Mary Rakers, Clinton County Clerk, do hereby certify that the above is a correct copy of the Canvass of votes cast at the Consolidated Election held in Clinton County on Tuesday, April 5, 2011. This canvass was made by the County Canvassing Board of Clinton County and is now on file in my office.

1 Jan Kers íα

Dated: Thursday, April 21, 2011



CENTRALIA CITY SCHOOL DISTRICT NO. 135

Mary Rakers

Mary Rakers Clinton County Clerk

CENTRALIA SD 135

FOR MEMBERS OF THE BOARD OF EDUCATION TO SERVE A FULL 4-YEAR TERM (VOTE FOR THREE)

	Registered Voters	Ballots Cast	Turnout	RENAE BAUER	ANDRE K. MARSHALL	BLAKE GRIFFIN	
BROOKSIDE 2	222	43	19.37%	28	23	32	
BROOKSIDE 4	90	34	37.78%	30	23	28	
BROOKSIDE 5	511	134	26.22%	82	75	92	
BROOKSIDE TOWNSHIP TOTALS	823	211	25.64%	140	121	152	
CLINTON COUNTY TOTALS	823	211	25.64%	140	121	152	
TOTALS	823	211	25.64%	140	121	152	

STATE OF ILLINOIS COUNTY OF CLINTON

CENTRALIA SD 135

I, Mary Rakers, Clinton County Clerk, do hereby certify that the above is a correct copy of the Canvass of votes cast at the Consolidated Election held in Clinton County on Tuesday, April 5, 2011. This canvass was made by the County Canvassing Board of Clinton County and is now on file in my office.

rlan Kers íα

Dated: Thursday, April 21, 2011



NORTH WAMAC ELEMENTARY SCHOOL DISTRICT NO. 186

Mary Rakers

Mary Rakers Clinton County Clerk

N WAMAC SD 186

FOR MEMBERS OF THE BOARD OF EDUCATION TO SERVE A FULL 4-YEAR TERM (VOTE FOR FOUR)

BROOKSIDE 3 3 BROOKSIDE 3 TOWNSHIP TOTALS 3 CLINTON COUNTY 3 TOTALS 3 CENTRALIA 10 3 CENTRALIA 10 MARION COUNTY 3	776	25 25 25	6.65%	21 21
BROOKSIDE 3 3 BROOKSIDE 3 TOWNSHIP TOTALS 3 CLINTON COUNTY 3 TOTALS 3 CENTRALIA 10 3 CENTRALIA 10 MARION COUNTY 3	76 76	25 25 25	6.65%	21 21
BROOKSIDE TOWNSHIP TOTALS 3 CLINTON COUNTY TOTALS 3 CENTRALIA 10 CENTRALIA TOWNSHIP TOTALS MARION COUNTY	76	25 25	6.65%	21
TOWNSHIP TOTALS 3 CLINTON COUNTY TOTALS 3 CENTRALIA 10 3 CENTRALIA TOWNSHIP TOTALS 3 MARION COUNTY 3	76	25		
CLINTON COUNTY TOTALS 3 CENTRALIA 10 CENTRALIA TOWNSHIP TOTALS MARION COUNTY	76	25		
TOTALS 3 CENTRALIA 10 2 CENTRALIA TOWNSHIP TOTALS 3 MARION COUNTY 3			6.65%	21
CENTRALIA 10 CENTRALIA TOWNSHIP TOTALS MARION COUNTY			6.65%	21
CENTRALIA TOWNSHIP TOTALS MARION COUNTY	10	_		21
TOWNSHIP TOTALS	13	0	0.00%	0
TOWNSHIP TOTALS				
MARION COUNTY	13	0	0.00%	0
	1.5	5	0.00/3	Ű
τοταις				
	13	0	0.00%	0
IRVINGTON 2	.70	32	18.82%	27
IRVINGTON TOWNSHIP TOTALS 1	70	22	10.020/	27
	.70	32	18.82%	27
WASHINGTON				
COUNTY TOTALS 1	.70	32	18.82%	27
TOTALS 5		57	10.20%	48

STATE OF ILLINOIS COUNTY OF CLINTON

N WAMAC SD 186

I, Mary Rakers, Clinton County Clerk, do hereby certify that the above is a correct copy of the Canvass of votes cast at the Consolidated Election held in Clinton County on Tuesday, April 5, 2011. This canvass was made by the County Canvassing Board of Clinton County and is now on file in my office.

rlan Kers íα

Dated: Thursday, April 21, 2011



CARLYLE COMMUNITY UNIT SCHOOL DISTRICT NO. 1

Mary Rakers

Mary Rakers Clinton County Clerk

CARLYLE CUSD 1

FOR MEMBERS OF THE BOARD OF EDUCATION TO SERVE A FULL 4-YEAR TERM (VOTE FOR A TOTAL OF FOUR)

	ters			NGE 2W ON	ES	ER	NGE 3W		NGE 2W N	
	Registered Voters	Ballots Cast	Turnout	TOWNSHIP 2N RANGE 2W MICHAEL L. WILTON	Jeffrey D. Humes	GARY BECKEMEYER	TOWNSHIP 2N RANGE 3W KRISTINE LOWE	todd isaak	TOWNSHIP 3N RANGE 2W STEVE HOFFMANN	
WHEATFIELD	170	18	10.59%	13	3	16	7	11	14	
WHEATFIELD TOWNSHIP TOTALS	170	18	10.59%	13	3	16	7	11	14	
IRISHTOWN 1	551	81	14.70%	41	18	37	27	36	64	
IRISHTOWN 2	280	14	5.00%	4	2	8	5	5	14	
IRISHTOWN TOWNSHIP TOTALS	831	95	11.43%	45	20	45	32	41	78	
EAST FORK	257	29	11.28%	21	10	19	7	16	24	
EAST FORK TOWNSHIP TOTALS	257	29	11.28%	21	10	19	7	16	24	
WADE 1	186	13	6.99%	8	6	11	4	6	7	
WADE 2	84	6	7.14%	1	3	0	6	2	5	
WADE TOWNSHIP										
TOTALS	270	19	7.04%	9	9	11	10	8	12	
CARLYLE 1	811	157	19.36%	105	53	83	72	63	100	
CARLYLE 2	881	196	22.25%	134	96	118	87	95	133	
CARLYLE 3 CARLYLE 4	608 596	202 125	33.22% 20.97%	133 82	64 44	122 76	70 58	103 53	132 85	
	590	125	20.97%	02	44	70	36		85	
TOTALS	2896	680	23.48%	454	257	399	287	314	450	
CLEMENT	383	58	15.14%	39	19	36	25	23	49	
CLEMENT TOWNSHIP TOTALS	383	58	15.14%	39	19	36	25	23	49	
MERIDIAN	331	35	10.57%	18	12	21	6	20	30	
MERIDIAN TOWNSHIP							-			
	331	35	10.57%	18	12	21	6	20	30	
SANTA FE	122	6	4.92%	2	4	6	5	5	2	
SANTA FE TOWNSHIP TOTALS	122	6	4.92%	2	4	6	5	5	2	
LAKE 1	566	96	16.96%	48	23	59	36	49	69	
LAKE 2	151	9	5.96%	6	2	8	4	6	6	

CARLYLE CUSD 1

FOR MEMBERS OF THE BOARD OF EDUCATION TO SERVE A FULL 4-YEAR TERM (VOTE FOR A TOTAL OF FOUR)

	Registered Voters	Ballots Cast	Turnout	TOWNSHIP 2N RANGE 2W MICHAEL L. WILTON	JEFFREY D. HUMES	GARY BECKEMEYER	Township 2n range 3w Kristine Lowe	TODD ISAAK	TOWNSHIP 3N RANGE 2W STEVE HOFFMANN	
LAKE TOWNSHIP										
TOTALS	717	105	14.64%	54	25	67	40	55	75	
BROOKSIDE 1	170	30	17.65%	15	10	18	15	14	16	
BROOKSIDE TOWNSHIP TOTALS	170	30	17.65%	15	10	18	15	14	16	
CLINTON COUNTY TOTALS	6147	1075	17.49%	670	369	638	434	507	750	
TAMALCO 1	45	6	13.33%	3	1	3	4	2	6	
TAMALCO 2	197	43	21.83%	15	14	18	20	18	32	
TAMALCO TOTALS	242	49	20.25%	18	15	21	24	20	38	
BOND COUNTY TOTALS	242	49	20.25%	18	15	21	24	20	38	
TOTALS	6389	1124	17.59%	688	384	659	458	527	788	

STATE OF ILLINOIS COUNTY OF CLINTON

CARLYLE CUSD 1

I, Mary Rakers, Clinton County Clerk, do hereby certify that the above is a correct copy of the Canvass of votes cast at the Consolidated Election held in Clinton County on Tuesday, April 5, 2011. This canvass was made by the County Canvassing Board of Clinton County and is now on file in my office.

1 Jan Kers ía.

Dated: Thursday, April 21, 2011



WESCLIN COMMUNITY UNIT SCHOOL DISTRICT NO. 3

Mary Rakers

Mary Rakers Clinton County Clerk

WESCLIN CUSD 3

FOR MEMBERS OF THE BOARD OF EDUCATION TO SERVE A FULL 4-YEAR TERM (VOTE FOR A TOTAL OF FOUR)

				_	ORFHEIDE			REA
	Registered Voters	Ballots Cast	Turnout	INCORPORATED AREA SANDRA PADAK	RANDY THOMAS SCHORFHEIDE	MONICA EVANS	KENT G. JEANNERET	UNINCORPORATED AREA NO CANDIDATE
SUGAR CREEK 1	13	0	0.00%	0	0	0	0	0
SUGAR CREEK 2	1100	165	15.00%	126	113	116	115	0
SUGAR CREEK 3	797	94	11.79%	70	63	65	64	0
SUGAR CREEK 4	851	180	21.15%	127	124	122	119	0
SUGAR CREEK 5	6	0	0.00%	0	0	0	0	0
SUGAR CREEK TOWNSHIP TOTALS	2767	439	15.87%	323	300	303	298	0
LOOKINGGLASS 1	1108	51	4.60%	38	40	40	42	0
LOOKINGGLASS 2	553	26	4.70%	13	13	14	13	0
LOOKINGGLASS 3	252	16	6.35%	12	15	13	14	0
LOOKINGGLASS 4	14	0	0.00%	0	0	0	0	0
LOOKINGGLASS 5	4	0	0.00%	0	0	0	0	0
LOOKINGGLASS 6	1031	32	3.10%	27	28	27	29	0
LOOKINGGLASS TOWNSHIP TOTALS	2962	125	4.22%	90	96	94	98	0
CLINTON COUNTY TOTALS	5729	564	9.84%	413	396	397	396	0
MASCOUTAH 1	2	0	0.00%	0	0	0	0	
MASCOUTAH TOWNSHIP TOTALS	2	0	0.00%	0	0	0	0	
ST. CLAIR COUNTY TOTALS	2	0	0.00%	0	0	0	0	
TOTALS	5731	564	9.84%	413	396	397	396	

STATE OF ILLINOIS COUNTY OF CLINTON

WESCLIN CUSD 3

I, Mary Rakers, Clinton County Clerk, do hereby certify that the above is a correct copy of the Canvass of votes cast at the Consolidated Election held in Clinton County on Tuesday, April 5, 2011. This canvass was made by the County Canvassing Board of Clinton County and is now on file in my office.

1 Jan Kers ía.

Dated: Thursday, April 21, 2011



PATOKA COMMUNITY UNIT SCHOOL DISTRICT NO. 100

Mary Rakers

Mary Rakers Clinton County Clerk

PATOKA CUSD 100

FOR MEMBERS OF THE BOARD OF EDUCATION TO SERVE AN UNEXPIRED 2-YEAR TERM (VOTE FOR A TOTAL OF ONE)

	Registered Voters	Ballots Cast	Turnout	NO CANDIDATE	MISTY CAIN (Write-In)	
EAST FORK	41	8	19.51%	0	1	
EAST FORK TOWNSHIP TOTALS	41	8	19.51%	0	1	
CLINTON COUNTY			10 51%			
TOTALS	41	8	19.51%	0	1	
TOTALS	41	8	19.51%	0	1	

PATOKA CUSD 100

FOR MEMBERS OF THE BOARD OF EDUCATION TO SERVE A FULL 4-YEAR TERM (VOTE FOR A TOTAL OF FOUR)

	Registered Voters	Ballots Cast	Turnout	Township 4n range 1e gary hood	TOWNSHIP 4N RANGE 1W LINDA MURPHY	township 4n range 2e Doug Back Jr.	del wimberly	
EAST FORK	41	8	19.51%	8	2	4	3	
EAST FORK TOWNSHIP TOTALS	41	8	19.51%	8	2	4	3	
CLINTON COUNTY TOTALS	41	8	19.51%	8	2	4	3	
TOTALS	41	8	19.51%	8	2	4	3	

STATE OF ILLINOIS COUNTY OF CLINTON

PATOKA CUSD 100

I, Mary Rakers, Clinton County Clerk, do hereby certify that the above is a correct copy of the Canvass of votes cast at the Consolidated Election held in Clinton County on Tuesday, April 5, 2011. This canvass was made by the County Canvassing Board of Clinton County and is now on file in my office.

1 Jan Kers ía.

Dated: Thursday, April 21, 2011



SANDOVAL COMMUNITY UNIT SCHOOL DISTRICT NO. 501

Mary Rakers

Mary Rakers Clinton County Clerk

SANDOVAL CUSD 501

FOR MEMBERS OF THE BOARD OF EDUCATION TO SERVE A FULL 4-YEAR TERM

	Registered Voters	Ballots Cast	Turnout	SANDOVAL Township 2N Range 1E RALPH "CLICKER" MERTEN	HEATHER DAY
EAST FORK	6	1	16.67%	1	1
EAST FORK TOWNSHIP TOTALS	6	1	16.67%	1	1
MERIDIAN	85	6	7.06%	3	6
MERIDIAN TOWNSHIP TOTALS	85	6	7.06%	3	6
BROOKSIDE 1	13	4	30.77%	1	3
BROOKSIDE 2	0	0	0.00%	0	0
BROOKSIDE 5	15	4	26.67%	3	4
BROOKSIDE TOWNSHIP TOTALS	28	8	28.57%	4	7
CLINTON COUNTY TOTALS	119	15	12.61%	8	14
TOTALS	119	15	12.61%	8	14

(VOTE FOR TWO)

	Registered Voters	Ballots Cast	Turnout I ne remaining congressional	Townships STEPHEN MORRIS
EAST FORK	6	1	16.67%	1
EAST FORK TOWNSHIP TOTALS	6	1	16.67%	1
MERIDIAN	85	6	7.06%	4
MERIDIAN TOWNSHIP TOTALS	85	6	7.06%	4
BROOKSIDE 1	13	4	30.77%	1
BROOKSIDE 2	0	0	0.00%	0
BROOKSIDE 5	15	4	26.67%	3
BROOKSIDE TOWNSHIP TOTALS	28	8	28.57%	4
CLINTON COUNTY TOTALS	119	15	12.61%	9
TOTALS	119	15	12.61%	9

STATE OF ILLINOIS COUNTY OF CLINTON

SANDOVAL CUSD 501

I, Mary Rakers, Clinton County Clerk, do hereby certify that the above is a correct copy of the Canvass of votes cast at the Consolidated Election held in Clinton County on Tuesday, April 5, 2011. This canvass was made by the County Canvassing Board of Clinton County and is now on file in my office.

1 Jan Kers ía.

Dated: Thursday, April 21, 2011



CENTRAL COMMUNITY HIGH SCHOOL DISTRICT NO. 71

Mary Rakers

Mary Rakers Clinton County Clerk

CENTRAL HSD 71

FOR MEMBERS OF THE BOARD OF EDUCATION TO SERVE A FULL 4-YEAR TERM (VOTE FOR THREE)

	Registered Voters	Ballots Cast	Turnout	MIKE NETTEMEIER	DAVE WELLEN	TIM RICHTER
ST ROSE 1	768	29	3.78%	24	24	27
ST ROSE 2	295	12	4.07%	10	10	12
ST ROSE TOWNSHIP TOTALS	1063	41	3.86%	34	34	39
WHEATFIELD	227	13	5.73%	13	13	12
WHEATFIELD TOWNSHIP TOTALS	227	13	5.73%	13	13	12
SUGAR CREEK 1	833	90	10.80%	77	71	71
SUGAR CREEK 2	1	0	0.00%	0	0	0
SUGAR CREEK 5	798	65	8.15%	58	53	50
SUGAR CREEK TOWNSHIP TOTALS	1632	155	9.50%	135	124	121
BREESE 1	931	100	10.74%	79	74	79
BREESE 2	938	56	5.97%	43	37	40
BREESE 3	1094	92	8.41%	71	63	68
BREESE 4	1093	66	6.04%	53	50	51
BREESE TOWNSHIP TOTALS	4056	314	7.74%	246	224	238
WADE 1	333	23	6.91%	14	16	14
WADE 2	688	40	5.81%	27	28	32
WADE TOWNSHIP TOTALS	1021	63	6.17%	41	44	46
LOOKINGGLASS 2	6	0	0.00%	0	0	0
LOOKINGGLASS 2	16	2	12.50%	1	2	2
LOOKINGGLASS 3	950	120	12.63%	91	86	83
LOOKINGGLASS 5	547	97	17.73%	77	85	81
LOOKINGGLASS TOWNSHIP TOTALS	1519	219	14.42%	169	173	166
GERMANTOWN 1	917	111	12.10%	87	88	83
GERMANTOWN 2	593	56	9.44%	41	43	40
GERMANTOWN TOWNSHIP TOTALS	1510	167	11.06%	128	131	123

CENTRAL HSD 71

FOR MEMBERS OF THE BOARD OF EDUCATION TO SERVE A FULL 4-YEAR TERM (VOTE FOR THREE)

	Registered Voters	Ballots Cast	Turnout	MIKE NETTEMEIER	DAVE WELLEN	TIM RICHTER
SANTA FE	767	92	11.99%	71	74	70
SANTA FE TOWNSHIP TOTALS	767	92	11.99%	71	74	70
CLINTON COUNTY TOTALS	11795	1064	9.02%	837	817	815
BURGESS 2	70	6	8.57%	4	6	5
BURGESS TOTALS	70	6	8.57%	4	6	5
BOND COUNTY TOTALS	70	6	8.57%	4	6	5
HELVETIA 01	0	0	0.00%	0	0	0
HELVETIA TOTALS	0	0	0.00%	0	0	0
MADISON COUNTY TOTALS	0	0	0.00%	0	0	0
TOTALS	11865	1070	9.02%	841	823	820

STATE OF ILLINOIS COUNTY OF CLINTON

CENTRAL HSD 71

I, Mary Rakers, Clinton County Clerk, do hereby certify that the above is a correct copy of the Canvass of votes cast at the Consolidated Election held in Clinton County on Tuesday, April 5, 2011. This canvass was made by the County Canvassing Board of Clinton County and is now on file in my office.

1 Jan Kers íα

Dated: Thursday, April 21, 2011

Consolidated Election April 5, 2011 Official Canvass



CENTRALIA HIGH SCHOOL DISTRICT NO. 200

Dated: Thursday, April 21, 2011 Issued by:

Mary Rakers

Mary Rakers Clinton County Clerk

CENTRALIA HSD 200

FOR MEMBERS OF THE BOARD OF EDUCATION TO SERVE A FULL 4-YEAR TERM (VOTE FOR FOUR)

	Registered Voters	Ballots Cast	Turnout	KEITH KESSLER	ROD SNOW	GALEN MAHLE	LARRY JAMES	DEBBIE BEASLEY JONES	
BROOKSIDE 1	298	39	13.09%	29	24	24	25	23	
BROOKSIDE 2	405	70	17.28%	55	51	40	48	39	
BROOKSIDE 3	599	62	10.35%	41	39	38	39	36	
BROOKSIDE 4	460	170	36.96%	127	127	115	112	92	
BROOKSIDE 5	645	140	21.71%	99	86	75	75	83	
BROOKSIDE TOWNSHIP TOTALS	2407	481	19.98%	351	327	292	299	273	
CLINTON COUNTY TOTALS	2407	481	19.98%	351	327	292	299	273	
TOTALS	2407	481	19.98%	351	327	292	299	273	

STATE OF ILLINOIS COUNTY OF CLINTON

CENTRALIA HSD 200

I, Mary Rakers, Clinton County Clerk, do hereby certify that the above is a correct copy of the Canvass of votes cast at the Consolidated Election held in Clinton County on Tuesday, April 5, 2011. This canvass was made by the County Canvassing Board of Clinton County and is now on file in my office.

rlan Kers íα

Dated: Thursday, April 21, 2011

Consolidated Election April 5, 2011 Official Canvass



KASKASKIA COMMUNITY COLLEGE DISTRICT NO. 501

Dated: Thursday, April 21, 2011 Issued by:

Mary Rakers

Mary Rakers Clinton County Clerk

KASKASKIA CCD 501

					NER		
	Registered Voters			_	ROBERT H. (BOB) GAFFNER		s
	ov bi	ast		WELL	(BOB	NETT	MEEKS
	tere	ts C	out	BOS	ίТ H.	BEN	
	Regis	Ballots Cast	Turnout	DEE C. BOSWELL	OBER	Kelly Bennett	JUDITH L.
ST ROSE 1	768	29	3.78%	8	13	21	11
ST ROSE 2	295	12	4.07%	3	6	10	4
ST ROSE TOWNSHIP TOTALS	1063	41	3.86%	11	19	31	15
WHEATFIELD	397	31	7.81%	9	23	15	6
				5			č
WHEATFIELD		•••	7 6444	-		<i>_</i> _	-
	397	31	7.81%	9	23	15	15
IRISHTOWN 1	551	81	14.70%	21	37	24	15
IRISHTOWN 2	280	14	5.00%	4	7	4	0
IRISHTOWN							
TOWNSHIP TOTALS	831	95	11.43%	25	44	28	15
EAST FORK	304	38	12.50%	24	19	17	8
EAST FORK							
TOWNSHIP TOTALS	304	38	12.50%	24	19	17	8
SUGAR CREEK 1	846	90	10.64%	14	46	49	27
SUGAR CREEK 2	1101	165	14.99%	46	71	67	49
SUGAR CREEK 3	797	94	11.79%	24	40	37	35
SUGAR CREEK 4	851	180	21.15%	54	69	67	53
SUGAR CREEK 5	804	65	8.08%	11	37	41	22
SUGAR CREEK TOWNSHIP TOTALS	4399	594	13.50%	149	263	261	186
BREESE 1	931	100	10.74%	24	42	50	28
BREESE 2	938	56	5.97% 8.41%	21	27	25	16
BREESE 3	1094	92	8.41%	20	50	44	17
BREESE 4	1093	66	6.04%	20	32	31	19
BREESE TOWNSHIP							
TOTALS	4056	314	7.74%	85	151	150	80
WADE 1	519	36	6.94%	12	14	15	6
WADE 2	772	46	5.96%	9	24	19	14
WADE TOWNSHIP							
TOTALS	1291	82	6.35%	21	38	34	20
CARLYLE 1	811	157	19.36%	69	62	66	38

KASKASKIA CCD 501

	ers				AFFNER		
	Registered Voters	Ballots Cast	Turnout	DEE C. BOSWELL	ROBERT H. (BOB) GAFFNER	Kelly Bennett	JUDITH L. MEEKS
CARLYLE 2	881	196	22.25%	79	80	96	44
CARLYLE 3	608	202	33.22%	90	86	87	32
CARLYLE 4	596	125	20.97%	53	49	51	25
CARLYLE TOWNSHIP							
TOTALS	2896	680	23.48%	291	277	300	139
CLEMENT	383	58	15.14%	23	28	33	15
CLEMENT TOWNSHIP TOTALS	202	50	1 - 1 40/	22	20	22	45
	383	58	15.14%	23	28	33	15
MERIDIAN	416	41	9.86%	25	22	14	6
MERIDIAN TOWNSHIP							
TOTALS	416	41	9.86%	25	22	14	6
LOOKINGGLASS 1	1108	51	4.60%	17	19	26	18
LOOKINGGLASS 2	559	26	4.65%	5	9	6	11
LOOKINGGLASS 3	268	18	6.72%	4	11	7	8
LOOKINGGLASS 4	964	120	12.45%	23	60	69	28
LOOKINGGLASS 5	551	97	17.60%	16	49	56	33
LOOKINGGLASS 6	1031	32	3.10%	14	17	12	7
			7 600/		467	4=4	
	4481	344	7.68%	79	165	176	105
GERMANTOWN 1	917	111	12.10%	16	62	55	28
GERMANTOWN 2	593	56	9.44%	12	28	26	10
GERMANTOWN							
TOWNSHIP TOTALS	1510	167	11.06%	28	90	81	38
SANTA FE	889	98	11.02%	25	53	54	21
SANTA FE TOWNSHIP	<i></i>						
TOTALS	889	98	11.02%	25	53	54	21
LAKE 1	566	96	16.96%	53	35	49	22
LAKE 2	151	9	5.96%	6	4	4	3
LAKE TOWNSHIP							
TOTALS	717	105	14.64%	59	39	53	25
BROOKSIDE 1	481	73	15.18%	43	23	45	16
BROOKSIDE 2	405	70	17.28%	53	24	30	16
	-+05	70	17.20/0	55	24	30	10

KASKASKIA CCD 501

	/oters			н) (DAFFNER	F	iks
	Registered Voters	Ballots Cast	Turnout	DEE C. BOSWELL	ROBERT H. (BOB) GAFFNER	Kelly Bennett	JUDITH L. MEEKS
BROOKSIDE 3	599	62	10.35%	44	14	34	13
BROOKSIDE 4	460	170	36.96%	139	71	79	21
BROOKSIDE 5	660	144	21.82%	115	57	59	22
BROOKSIDE TOWNSHIP TOTALS	2605	519	19.92%	394	189	247	88
CLINTON COUNTY							
TOTALS	26238	3207	12.22%	1248	1420	1494	767
BURGESS 1	693	167	24.10%	31	93	27	37
BURGESS 2	474	37	7.81%	17	18	12	13
BURGESS TOTALS	1167	204	17.48%	48	111	39	50
CENTRAL 1	808	192	23.76%	35	140	51	36
CENTRAL 2	424	72	16.98%	14	45	12	21
CENTRAL 3	388	59	15.21%	11	39	14	21
CENTRAL 4	494	75	15.18%	13	59	19	20
CENTRAL 5	663	56	8.45%	13	40	17	18
CENTRAL 6	524	89	16.98%	22	64	16	20
CENTRAL 7	575	66	11.48%	15	45	13	16
CENTRAL TOTALS	3876	609	15.71%	123	432	142	152
CENTRAL 1-A	697	180	25.82%	29	137	43	44
CENTRAL 1-A TOTALS	697	180	25.82%	29	137	43	44
LAGRANGE 1	236	33	13.98%	7	24	9	7
LAGRANGE 2	601	53	8.82%	12	36	11	7
LAGRANGE TOTALS	837	86	10.27%	19	60	20	14
MILLS	438	56	12.79%	7	45	15	11
MILLS TOTALS	438	56	12.79%	7	45	15	11
MULBERRY GROVE 1	654	35	5.35%	7	28	11	8
MULBERRY GROVE 2	345	30	8.70%	7	22	8	12
	515	50	0.7070	,		0	

KASKASKIA CCD 501

	S				FENER		
	Registered Voters	Ballots Cast	Turnout	DEE C. BOSWELL	ROBERT H. (BOB) GAFFNER	KELLY BENNETT	JUDITH L. MEEKS
	R	ĝ	Ц	DE	RC	KE	2
MULBERRY GROVE							
TOTALS	999	65	6.51%	14	50	19	20
OLD RIPLEY	622	73	11.74%	13	47	18	18
OLD RIPLEY TOTALS	622	73	11.74%	13	47	18	18
PLEASANT MOUND 1	401	47	11.72%	7	36	14	10
PLEASANT MOUND 2	420	33	7.86%	6	23	7	11
PLEASANT MOUND TOTALS	821	80	9.74%	13	59	21	21
SHOAL CREEK 1	252	29	11.51%	8	19	7	9
SHOAL CREEK 2	0	1	0.00%	0	1	0	0
SHOAL CREEK 3	286	69	24.13%	13	40	21	16
SHOAL CREEK 4	536	91	16.98%	22	55	22	23
SHOAL CREEK TOTALS	1074	190	17.69%	43	115	50	48
TAMALCO 1	228	16	7.02%	7	7	4	8
TAMALCO 2	197	43	21.83%	10	22	15	8
TAMALCO TOTALS	425	59	13.88%	17	29	19	16
	723		13.00/0	1/	25	15	10
BOND COUNTY		. .					
TOTALS	10956	1602	14.62%	326	1085	386	394
BEAR GROVE 1	468	74	15.81%	17	39	27	19
BEAR GROVE							
TOWNSHIP TOTALS	468	74	15.81%	17	39	27	19
KASKASKIA 1	447	43	9.62%	12	21	15	11
KASKASKIA							
TOWNSHIP TOTALS	447	43	9.62%	12	21	15	11
POPE 1	174	31	17.82%	17	14	15	8
POPE TOWNSHIP TOTALS	174	31	17.82%	17	14	15	8
SEFTON 1	0	0	0.00%	0	0	0	0
	0	U	0.0070	U	U	0	0

KASKASKIA CCD 501

					FNER		
	Registered Voters	Ballots Cast	Turnout	DEE C. BOSWELL	ROBERT H. (BOB) GAFFNER	KELLY BENNETT	JUDITH L. MEEKS
SEFTON TOWNSHIP TOTALS	0	0	0.00%	0	0	0	0
SEMINARY 1	423	65	15.37%	13	39	21	23
SEMINARY						.	
TOWNSHIP TOTALS	423	65	15.37%	13	39	21	23
SHAFTER 1	339	60	17.70%	17	29	30	13
SHAFTER TOWNSHIP							
TOTALS	339	60	17.70%	17	29	30	13
SHARON 1	558	103	18.46%	32	50	28	25
SHARON TOWNSHIP TOTALS	558	103	18.46%	32	50	28	25
VANDALIA 1	277	41	14.80%	11	23	12	15
VANDALIA 2	629	77	12.24%	37	34	30	23
VANDALIA 3	472	65	13.77%	21	33	16	25
VANDALIA 4	536	71	13.25%	25	32	23	21
VANDALIA 5	395	45	11.39%	13	21	16	18
VANDALIA 6	923	165	17.88%	36	88	57	55
VANDALIA 7	635	181	28.50%	56	90	71	59
VANDALIA 8	775	128	16.52%	44	65	43	31
VANDALIA 9	479	83	17.33%	33	37	34	22
VANDALIA TOWNSHIP							
TOTALS	5121	856	16.72%	276	423	302	269
WILBERTON 1	238	68	28.57%	15	33	25	19
				-		-	-
WILBERTON							
TOWNSHIP TOTALS	238	68	28.57%	15	33	25	19
FAYETTE COUNTY							
TOTALS	7768	1300	16.74%	399	648	463	387
ROME 1	0	4	0.00%	0	1	3	3
ROME 2		68		34	14	33	23
ROME TOTALS	0	72	0.00%	24	15	36	26
				34			
FARRINGTON	0	3	0.00%	3	1	0	0

KASKASKIA CCD 501

					-NER		
	Registered Voters	Ballots Cast	Turnout	DEE C. BOSWELL	ROBERT H. (BOB) GAFFNER	Kelly Bennett	JUDITH L. MEEKS
			-				
FARRINGTON TOTALS	0	3	0.00%	3	1	0	0
GRAND PRAIRIE	0	57	0.00%	34	18	23	12
GRAND PRAIRIE TOTALS	0	57	0.00%	34	18	23	12
	0	57	0.0070	54	10	23	14
JEFFERSON COUNTY	-						
TOTALS	0	132	0.00%	71	34	59	38
HELVETIA 01	0	0	0.00%	0	0	0	0
HELVETIA TOTALS	0	0	0.00%	0	0	0	0
MADISON COUNTY							
TOTALS	0	0	0.00%	0	0	0	0
ALMA 1	350	34	9.71%	20	12	9	7
ALMA 2	270	122	45.19%	52	31	45	23
ALMA TOWNSHIP TOTALS	620	156	25.16%	72	43	54	30
CARRIGAN	315	48	15.24%	41	43 14	54	
	315	48	10.24%	41	14	16	1 Г
CARRIGAN				11	11	16	15
TOWNSHIP TOTALS	315	48	15.24%	41	14	16 16	15 15
	315 561	101			14 9		
TOWNSHIP TOTALS			15.24%	41	14	16	15
TOWNSHIP TOTALS	561	101	15.24% 18.00%	41 67	14 9	16 18	15 63
TOWNSHIP TOTALS CENTRALIA 01 CENTRALIA 02	561 514	101 96	15.24% 18.00% 18.68%	41 67 67	14 9 6	16 18 23	15 63 56
TOWNSHIP TOTALS CENTRALIA 01 CENTRALIA 02 CENTRALIA 03	561 514 428	101 96 62	15.24% 18.00% 18.68% 14.49%	41 67 67 42	14 9 6 18	16 18 23 29	15 63 56 18
TOWNSHIP TOTALS CENTRALIA 01 CENTRALIA 02 CENTRALIA 03 CENTRALIA 04	561 514 428 412	101 96 62 69	15.24% 18.00% 18.68% 14.49% 16.75%	41 67 67 42 46	14 9 6 18 16	16 18 23 29 34	15 63 56 18 27
TOWNSHIP TOTALS CENTRALIA 01 CENTRALIA 02 CENTRALIA 03 CENTRALIA 04 CENTRALIA 05	561 514 428 412 619	101 96 62 69 177	15.24% 18.00% 18.68% 14.49% 16.75% 28.59%	41 67 67 42 46 134	14 9 6 18 16 47	16 18 23 29 34 97	15 63 56 18 27 29
TOWNSHIP TOTALS CENTRALIA 01 CENTRALIA 02 CENTRALIA 03 CENTRALIA 04 CENTRALIA 05 CENTRALIA 06	561 514 428 412 619 377	101 96 62 69 177 91	15.24% 18.00% 18.68% 14.49% 16.75% 28.59% 24.14%	41 67 67 42 46 134 65	14 9 6 18 16 47 38	16 18 23 29 34 97 40	15 63 56 18 27 29 20
TOWNSHIP TOTALS CENTRALIA 01 CENTRALIA 02 CENTRALIA 03 CENTRALIA 04 CENTRALIA 05 CENTRALIA 06 CENTRALIA 07	561 514 428 412 619 377 456	101 96 62 69 177 91 127	15.24% 18.00% 18.68% 14.49% 16.75% 28.59% 24.14% 27.85%	41 67 67 42 46 134 65 95	14 9 6 18 16 47 38 32	16 18 23 29 34 97 40 64	15 63 56 18 27 29 20 40
TOWNSHIP TOTALS CENTRALIA 01 CENTRALIA 02 CENTRALIA 03 CENTRALIA 04 CENTRALIA 05 CENTRALIA 06 CENTRALIA 07 CENTRALIA 08	561 514 428 412 619 377 456 619	101 96 62 69 177 91 127 229	15.24% 18.00% 18.68% 14.49% 16.75% 28.59% 24.14% 27.85% 37.00%	41 67 42 46 134 65 95 177	14 9 6 18 16 47 38 32 61	16 18 23 29 34 97 40 64 121	15 63 56 18 27 29 20 40 46
TOWNSHIP TOTALS CENTRALIA 01 CENTRALIA 02 CENTRALIA 03 CENTRALIA 04 CENTRALIA 05 CENTRALIA 05 CENTRALIA 06 CENTRALIA 07 CENTRALIA 08 CENTRALIA 09	561 514 428 412 619 377 456 619 534	101 96 62 69 177 91 127 229 58	15.24% 18.00% 18.68% 14.49% 16.75% 28.59% 24.14% 27.85% 37.00% 10.86%	41 67 67 42 46 134 65 95 177 38	14 9 6 18 16 47 38 32 61 12	16 18 23 29 34 97 40 64 121 33	15 63 56 18 27 29 20 40 46 12
TOWNSHIP TOTALS CENTRALIA 01 CENTRALIA 02 CENTRALIA 03 CENTRALIA 04 CENTRALIA 05 CENTRALIA 06 CENTRALIA 06 CENTRALIA 07 CENTRALIA 08 CENTRALIA 09 CENTRALIA 10	561 514 428 412 619 377 456 619 534 498	101 96 62 69 177 91 127 229 58 78	15.24% 18.00% 18.68% 14.49% 16.75% 28.59% 24.14% 27.85% 37.00% 10.86% 15.66%	41 67 42 46 134 65 95 177 38 51	14 9 6 18 16 47 38 32 61 12 22	16 18 23 29 34 97 40 64 121 33 35	15 63 56 18 27 29 20 40 46 12 28

KASKASKIA CCD 501

					:NER		
	Registered Voters				ROBERT H. (BOB) GAFFNER		-
	Vot	÷		ĒLL	(BO)	L	MEEKS
	red	Cas	4	C. BOSWELL	Н. (В	NNE	Ξ.
	iste	ots	ηοι	B D D	ERT	Y BE	Ξ
	Reg	Ballots Cast	Turnout	DEE (ROB	Kelly Bennett	JUDITH L.
CENTRALIA 14	1155	420	36.36%	314	128	215	84
CENTRALIA 15	471	45	9.55%	32	9	25	10
CENTRALIA 16	614	188	30.62%	145	77	94	27
CENTRALIA 17	1272	408	32.08%	293	109	227	84
CENTRALIA 18	365	51	13.97%	38	8	33	7
CENTRALIA							
TOWNSHIP TOTALS	10905	2615	23.98%	1890	698	1300	650
FOSTER	265	24	9.06%	18	10	9	7
FOSTER TOWNSHIP							
TOTALS	265	24	9.06%	18	10	9	7
HAINES	707	55	7.78%	39	21	25	9
HAINES TOWNSHIP TOTALS	707		7 700/	20	21	25	0
	707	110	7.78%	39	21	25	9
IUKA	706	119	16.86%	65	42	53	40
IUKA TOWNSHIP							
TOTALS	706	119	16.86%	65	42	53	40
KINMUNDY 1	389	91	23.39%	49	35	40	23
KINMUNDY 2	501	51	10.18%	33	15	28	15
KINMUNDY							
TOWNSHIP TOTALS	890	142	15.96%	82	50	68	38
MEACHAM	297	22	7.41%	11	6	12	6
MEACHAM							
TOWNSHIP TOTALS	297	22	7.41%	11	6	12	6
ODIN 1	735	220	29.93%	132	72	79	45
ODIN 2	410	122	29.76%	65	40	55	26
ODIN TOWNSHIP TOTALS	1145	342	29.87%	197	112	134	71
OMEGA	390	44	11.28%	22	10	17	14
OMEGA TOWNSHIP	200		44 200/		40	47	
TOTALS	390	44	11.28%	22	10	17	14
PATOKA 1	603	64	10.61%	29	21	35	12
ΡΑΤΟΚΑ 2	229	16	6.99%	11	5	5	4

KASKASKIA CCD 501

					FNER		
	Registered Voters	Ballots Cast	Turnout	DEE C. BOSWELL	ROBERT H. (BOB) GAFFNER	Kelly Bennett	JUDITH L. MEEKS
PATOKA TOWNSHIP							
TOTALS	832	80	9.62%	40	26	40	16
RACCOON	1217	91	7.48%	59	29	46	18
RACCOON TOWNSHIP TOTALS	1217	91	7.48%	59	29	46	18
ROMINE	372	38	10.22%	23	17	19	9
		50	_3/0		_/		5
ROMINE TOWNSHIP TOTALS			10 220/	22	47	40	~
	372	38	10.22%	23	17	19	9
SALEM 1	563	156	27.71%	87	55	52	40
SALEM 2	363	87 140	23.97%	57	27	38	29
SALEM 3	578	140	24.22%	108	43	62	43
SALEM 4 SALEM 5	734	179	24.39%	108 71	68	50	47
	941	132 239	14.03%		42 77	64 88	20 59
SALEM 6 SALEM 7	711	382	33.61%	131			
	1025		37.27%	205	133	151	85
SALEM 8	835	159 207	19.04%	80	50	68 76	41 51
SALEM 9	752	207	27.53%	116	71	76	51
SALEM TOWNSHIP							
TOTALS	6502	1681	25.85%	928	566	649	415
SANDOVAL 1	536	112	20.90%	73	31	45	28
SANDOVAL 2	546	195	35.71%	116	43	81	45
SANDOVAL 3	578	83	14.36%	53	25	43	16
SANDOVAL							
TOWNSHIP TOTALS	1660	390	23.49%	242	99	169	89
STEVENSON	894	91	10.18%	51	40	40	23
STEVENSON							
STEVENSON TOWNSHIP TOTALS	894	91	10.18%	51	40	40	23
ΤΟΝΤΙ	731	93	12.72%	52	40	31	32
	-		-		-		
TONTI TOWNSHIP TOTALS	704	02	12 720/	53	40	24	22
	731	93	12.72%	52	40	31	32
MARION COUNTY							
TOTALS	28448	6031	21.20%	3832	1823	2682	1482

KASKASKIA CCD 501

					FNER			
	Registered Voters	Ballots Cast	Turnout	DEE C. BOSWELL	ROBERT H. (BOB) GAFFNER	KELLY BENNETT	Judith L. Meeks	
	Regi	Ball	Turr	DEE (ROBE	KELL	laui	
FILLMORE		0		0	0	0	0	
FILLMORE TOTALS	0	0	0.00%	0	0	0	0	
GRISHAM 1		0		0	0	0	0	
GRISHAM TOTALS	0	0	0.00%	0	0	0	0	
S. FILLMORE	0	12	0.00%	2	9	5	4	
S. FILLMORE TOTALS	0	12	0.00%	2	9	5	4	
WALSHVILLE		0		0	0	0	0	
WALSHVILLE TOTALS	0	0	0.00%	0	0	0	0	
MONTGOMERY								
COUNTY TOTALS	0	12	0.00%	2	9	5	4	
MASCOUTAH 1	2	0	0.00%	0	0	0	0	
MASCOUTAH								
TOWNSHIP TOTALS	2	0	0.00%	0	0	0	0	
ST. CLAIR COUNTY								
TOTALS	2	0	0.00%	0	0	0	0	
ASHLEY 1	371	129	34.77%	49	48	47	33	
ASHLEY 2	216	75	34.72%	28	22	29	11	
ASHLEY TOWNSHIP								
TOTALS	587	204	34.75%	77	70	76	44	
BEAUCOUP	436	116	26.61%	56	49	38	21	
BEAUCOUP								
TOWNSHIP TOTALS	436	116	26.61%	56	49	38	21	
BOLO	308	59	19.16%	17	31	23	22	
BOLO TOWNSHIP								
TOTALS	308	59	19.16%	17	31	23	22	
COVINGTON	318	44	13.84%	12	19	17	11	

KASKASKIA CCD 501

					-NER		
	Registered Voters	Ballots Cast	Turnout	C. BOSWELL	ROBERT H. (BOB) GAFFNER	Kelly Bennett	JUDITH L. MEEKS
	Reg	Ball	Tur	DEE C.	ROB	KELL	Ianr
COVINGTON							
TOWNSHIP TOTALS	318	44	13.84%	12	19	17	11
DU BOIS 1	264	106	40.15%	31	40	37	35
DU BOIS 2	265	87	32.83%	30	19	37	34
DU BOIS TOWNSHIP							
TOTALS	529	193	36.48%	61	59	74	69
HOYLETON 1	524	92	17.56%	40	37	44	24
HOYLETON 2	240	51	21.25%	23	18	28	8
HOYLETON							
TOWNSHIP TOTALS	764	143	18.72%	63	55	72	32
IRVINGTON 1	562	121	21.53%	70	20	89	17
IRVINGTON 2	260	43	16.54%	33	16	20	7
IRVINGTON							
TOWNSHIP TOTALS	822	164	19.95%	103	36	109	24
JOHANNISBURG	109	9	8.26%	2	5	2	2
JOHANNISBURG							
TOWNSHIP TOTALS	109	9	8.26%	2	5	2	2
NASHVILLE 1	309	41	13.27%	14	23	5	12
NASHVILLE 2	478	115	24.06%	38	46	27	21
NASHVILLE 3	805	222	27.58%	81	88	64	36
NASHVILLE 4	809	179	22.13%	56	79	47	37
NASHVILLE TOWNSHIP TOTALS	2401	557	23.20%	189	236	143	106
OAKDALE	423	97	22.93%	30	38	37	33
OAKDALE TOWNSHIP TOTALS	423	97	22.93%	30	38	37	33
OKAWVILLE 1	1147	57	4.97%	19	21	24	23
OKAWVILLE 2	173	14	8.09%	3	6	5	3
							-
OKAWVILLE TOWNSHIP TOTALS	1320	71	5.38%	22	27	29	26
PILOT KNOB	388	123	31.70%	38	51	33	37

KASKASKIA CCD 501

Registered Voters Ballots Cast Turnout DEE C. BOSWELL ROBERT H. (BOB) GAFFNER KELLY BENNETT KELLY BENNETT JUDITH L. MEEKS
PILOT KNOB TOWNSHIP TOTALS 388 123 31.70% 38 51 33 37
PLUM HILL 366 38 10.38% 14 20 8 14
PLUM HILL
TOWNSHIP TOTALS 366 38 10.38% 14 20 8 14
RICHVIEW 223 44 19.73% 22 19 22 13
TOTALS 223 44 19.73% 22 19 22 13
VENEDY 301 29 9.63% 13 7 11 5
VENEDY TOWNSHIP
TOTALS 301 29 9.63% 13 7 11 5
WACHINGTON
WASHINGTON COUNTY TOTALS 9295 1891 20.34% 719 722 694 459
TOTALS 82707 14175 17.14% 6597 5741 5783 3531

STATE OF ILLINOIS COUNTY OF CLINTON

KASKASKIA CCD 501

I, Mary Rakers, Clinton County Clerk, do hereby certify that the above is a correct copy of the Canvass of votes cast at the Consolidated Election held in Clinton County on Tuesday, April 5, 2011. This canvass was made by the County Canvassing Board of Clinton County and is now on file in my office.

1 Jan Kers ía.

Dated: Thursday, April 21, 2011

Consolidated Election April 5, 2011 Official Canvass



SANDOVAL FIRE PROTECTION DISTRICT

Dated: Thursday, April 21, 2011 Issued by:

Mary Rakers

Mary Rakers Clinton County Clerk

	Registered Voters	Ballots Cast	Turnout	JEFFERY DAY	JULIUS JUST
				-	
EAST FORK	67	5	7.46%	1	4
EAST FORK					
TOWNSHIP TOTALS	67	5	7.46%	1	4
MERIDIAN	305	29	9.51%	12	16
MERIDIAN TOWNSHIP					
TOTALS	305	29	9.51%	12	16
CLINTON COUNTY					
TOTALS	372	34	9.14%	13	20
TOTALS	372	34	9.14%	13	20

STATE OF ILLINOIS COUNTY OF CLINTON

SANDOVAL FIRE

I, Mary Rakers, Clinton County Clerk, do hereby certify that the above is a correct copy of the Canvass of votes cast at the Consolidated Election held in Clinton County on Tuesday, April 5, 2011. This canvass was made by the County Canvassing Board of Clinton County and is now on file in my office.

1 Jan Kers ía.

Dated: Thursday, April 21, 2011

Consolidated Election April 5, 2011 Official Canvass



CITY OF TRENTON

Dated: Thursday, April 21, 2011 Issued by:

Mary Rakers

Mary Rakers Clinton County Clerk

C TRENTON CITY OF TRENTON VFW

	Registered Voters	Ballots Cast	Turnout	YES	ON
SUGAR CREEK 2	614	155	25.24%	99	55
SUGAR CREEK 3	562	84	14.95%	54	30
SUGAR CREEK 4	746	179	23.99%	92	86
SUGAR CREEK TOWNSHIP TOTALS	1922	418	21.75%	245	171
TOTALS	1922	418	21.75%	245	171
TOTALS	1922	418	21.75%	245	171

C TRENTON CITY OF TRENTON TAX

	Registered Voters	Ballots Cast	Turnout	YES	ON
SUGAR CREEK 2	614	155	25.24%	69	82
SUGAR CREEK 3	562	84	14.95%	33	49
SUGAR CREEK 4	746	179	23.99%	54	125
SUGAR CREEK TOWNSHIP TOTALS	1922	418	21.75%	156	256
CLINTON COUNTY					
TOTALS	1922	418	21.75%	156	256
TOTALS	1922	418	21.75%	156	256

STATE OF ILLINOIS COUNTY OF CLINTON

C TRENTON

I, Mary Rakers, Clinton County Clerk, do hereby certify that the above is a correct copy of the Canvass of votes cast at the Consolidated Election held in Clinton County on Tuesday, April 5, 2011. This canvass was made by the County Canvassing Board of Clinton County and is now on file in my office.

1 Jan Kers íα

Dated: Thursday, April 21, 2011