

Dated: Friday, April 24th, 2015 Issued by:

Mary Rakers

Consolidated Election

April 7, 2015 Mary Rakers Clinton County Clerk

	REGISTERED VOTERS	BALLOTS CAST	TURNOUT
St Rose 1	742	83	11.19%
St Rose 2	294	34	11.56%
ST. ROSE TOWNSHIP TOTALS	1,036	117	11.29%
Wheatfield	356	97	27.25%
WHEATFIELD TOWNSHIP TOTALS	356	97	27.25%
Irishtown 1	517	80	15.47%
Irishtown 2	279	32	11.47%
IRISHTOWN TOWNSHIP TOTALS	796	112	14.07%
East Fork	289	36	12.46%
EAST FORK TOWNSHIP TOTALS	289	36	12.46%
Sugar Creek 1	871	66	7.58%
Sugar Creek 2	1,135	132	11.63%
Sugar Creek 3	772	66	8.55%
Sugar Creek 4	858	110	12.82%
Sugar Creek 5	833	60	7.20%
SUGAR CREEK TOWNSHIP TOTALS	4,469	434	9.71%
Breese 1	852	267	31.34%
Breese 2	874	273	31.24%
Breese 3	1,177	515	43.76%
Breese 4	1,046	365	34.89%
BREESE TOWNSHIP TOTALS	3,949	1,420	35.96%
Wade 1	485	122	25.15%
Wade 2	674	174	25.82%
WADE TOWNSHIP TOTALS	1,159	296	25.54%
Carlyle 1	731	159	21.75%
Carlyle 2	790	92	11.65%
Carlyle 3	562	81	14.41%
Carlyle 4	528	137	25.95%
CARLYLE TOWNSHIP TOTALS	2,611	469	17.96%
Clement	379	50	13.19%

Consolidated Election

April 7, 2015 Mary Rakers Clinton County Clerk

CLEMENT TOWNSHIP	826 REGISTERED VOTERS	BALLOTS CAST	13.19%
TOTALS	3/9	50	13.19%
Meridian	377	46	12.20%
MERIDIAN TOWNSHIP TOTALS	377	46	12.20%
Lookingglass 1	1,049	243	23.16%
Lookingglass 2	468	57	12.18%
Lookingglass 3	265	23	8.68%
Lookingglass 4	940	156	16.60%
Lookingglass 5	509	47	9.23%
Lookingglass 6	1,005	181	18.01%
LOOKINGGLASS TOWNSHIP TOTALS	4,236	707	16.69%
Germantown 1	918	89	9.69%
Germantown 2	584	27	4.62%
GERMANTOWN TOWNSHIP TOTALS	1,502	116	7.72%
Santa Fe	853	148	17.35%
SANTA FE TOWNSHIP TOTALS	853	148	17.35%
Lake 1	546	50	9.16%
Lake 2	137	9	6.57%
LAKE TOWNSHIP TOTALS	683	59	8.64%
Brookside 1	411	56	13.63%
Brookside 2	339	43	12.68%
Brookside 3	492	36	7.32%
Brookside 4	424	102	24.06%
Brookside 5	555	93	16.76%
BROOKSIDE TOWNSHIP TOTALS	2,221	330	14.86%
CLINTON TOTALS	24,916	4,437	17.81%
TOTALS	24,916	4,437	17.81%



City Of Breese, Ward 1

Dated: Friday, April 24th, 2015 Issued by:

Mary Rakers

	REGISTERED VOTERS	BALLOTS CAST	TURNOUT	CHRIS HAMILTON Independent	
Breese 1	836	264	31.58%	228	
BREESE TOWNSHIP TOTALS	836	264	31.58%	228	
CLINTON TOTALS	836	264	31.58%	228	
TOTALS	836	264	31.58%	228	

City Of Breese, Ward 1

I, Mary Rakers, Clinton County Clerk, do hereby certify that the above is a correct copy of the Canvass of votes cast at the Consolidated Election held in Clinton County on Tuesday, April 7, 2015. This canvass was made by the County Canvassing Board of Clinton County and is now on file in my office.

Mary Rakers

Mary Rakers, Clinton County Clerk



City Of Breese, Ward 2

Dated: Friday, April 24th, 2015 Issued by:

Mary Rakers

	REGISTERED VOTERS	BALLOTS CAST	TURNOUT	CARL M. RATERMANN Independent	
Breese 2	639	222	34.74%	197	
BREESE TOWNSHIP TOTALS	639	222	34.74%	197	
CLINTON TOTALS	639	222	34.74%	197	
TOTALS	639	222	34.74%	197	

City Of Breese, Ward 2

I, Mary Rakers, Clinton County Clerk, do hereby certify that the above is a correct copy of the Canvass of votes cast at the Consolidated Election held in Clinton County on Tuesday, April 7, 2015. This canvass was made by the County Canvassing Board of Clinton County and is now on file in my office.

+ Rakers 1 Mary

Mary Rakers, Clinton County Clerk



City Of Breese, Ward 3

Dated: Friday, April 24th, 2015 Issued by:

Mary Rakers

	REGISTERED VOTERS	BALLOTS CAST	TURNOUT	PAUL STEINMAN Independent	
Breese 3	931	413	44.36%	348	
BREESE TOWNSHIP TOTALS	931	413	44.36%	348	
CLINTON TOTALS	931	413	44.36%	348	
TOTALS	931	413	44.36%	348	

City Of Breese, Ward 3

I, Mary Rakers, Clinton County Clerk, do hereby certify that the above is a correct copy of the Canvass of votes cast at the Consolidated Election held in Clinton County on Tuesday, April 7, 2015. This canvass was made by the County Canvassing Board of Clinton County and is now on file in my office.

+ Rakers 1 Mary

Mary Rakers, Clinton County Clerk



City Of Breese, Ward 4

Dated: Friday, April 24th, 2015 Issued by:

Mary Rakers

	REGISTERED VOTERS	BALLOTS CAST	TURNOUT	GARY USSELMANN Independent	
Breese 4	821	303	36.91%	253	
BREESE TOWNSHIP TOTALS	821	303	36.91%	253	
CLINTON TOTALS	821	303	36.91%	253	
TOTALS	821	303	36.91%	253	

City Of Breese, Ward 4

I, Mary Rakers, Clinton County Clerk, do hereby certify that the above is a correct copy of the Canvass of votes cast at the Consolidated Election held in Clinton County on Tuesday, April 7, 2015. This canvass was made by the County Canvassing Board of Clinton County and is now on file in my office.

Mary Rakers

Mary Rakers, Clinton County Clerk



City Of Carlyle, Ward 1

Dated: Friday, April 24th, 2015 Issued by:

Mary Rakers

City Of Carlyle, Ward 1

I, Mary Rakers, Clinton County Clerk, do hereby certify that the above is a correct copy of the Canvass of votes cast at the Consolidated Election held in Clinton County on Tuesday, April 7, 2015. This canvass was made by the County Canvassing Board of Clinton County and is now on file in my office.

Dated: Friday, April 24th, 2015_____

+ Rakers Mary

Mary Rakers, Clinton County Clerk



City Of Carlyle, Ward 2

Dated: Friday, April 24th, 2015 Issued by:

Mary Rakers

	REGISTERED VOTERS	BALLOTS CAST	TURNOUT	DONALD R. PEREZ Independent	
Carlyle 2	590	89	15.08%	75	
CARLYLE TOWNSHIP TOTALS	590	89	15.08%	75	
CLINTON TOTALS	590	89	15.08%	75	
TOTALS	590	89	15.08%	75	

City Of Carlyle, Ward 2

I, Mary Rakers, Clinton County Clerk, do hereby certify that the above is a correct copy of the Canvass of votes cast at the Consolidated Election held in Clinton County on Tuesday, April 7, 2015. This canvass was made by the County Canvassing Board of Clinton County and is now on file in my office.

+ Rakers Mary

Mary Rakers, Clinton County Clerk



City Of Carlyle, Ward 3

Dated: Friday, April 24th, 2015 Issued by:

Mary Rakers

	REGISTERED VOTERS	BALLOTS CAST	TURNOUT	JEFFREY A. TAYLOR Independent	
Carlyle 3	562	81	14.41%	53	
CARLYLE TOWNSHIP TOTALS	562	81	14.41%	53	
CLINTON TOTALS	562	81	14.41%	53	
TOTALS	562	81	14.41%	53	

City Of Carlyle, Ward 3

I, Mary Rakers, Clinton County Clerk, do hereby certify that the above is a correct copy of the Canvass of votes cast at the Consolidated Election held in Clinton County on Tuesday, April 7, 2015. This canvass was made by the County Canvassing Board of Clinton County and is now on file in my office.

+ Rakers Mary

Mary Rakers, Clinton County Clerk



City Of Carlyle, Ward 4

Dated: Friday, April 24th, 2015 Issued by:

Mary Rakers

	REGISTERED VOTERS	BALLOTS CAST	TURNOUT	JUDY LOUISE SMITH Independent	
Wade 1	14	6	42.86%	5	
WADE TOWNSHIP TOTALS	14	6	42.86%	5	
Carlyle 4	528	137	25.95%	104	
CARLYLE TOWNSHIP TOTALS	528	137	25.95%	104	
CLINTON TOTALS	542	143	26.38%	109	
TOTALS	542	143	26.38%	109	

City Of Carlyle, Ward 4 For Alderman (Unexpired 2-Year Term) (Vote for ONE)

	REGISTERED VOTERS	BALLOTS CAST	TURNOUT	JASON EDWARDS Independent	DAVID M. LAWS Independent	
Wade 1	14	6	42.86%	4	2	
WADE TOWNSHIP TOTALS	14	6	42.86%	4	2	
Carlyle 4	528	137	25.95%	75	58	
CARLYLE TOWNSHIP TOTALS	528	137	25.95%	75	58	
CLINTON TOTALS	542	143	26.38%	79	60	
TOTALS	542	143	26.38%	79	60	

City Of Carlyle, Ward 4

I, Mary Rakers, Clinton County Clerk, do hereby certify that the above is a correct copy of the Canvass of votes cast at the Consolidated Election held in Clinton County on Tuesday, April 7, 2015. This canvass was made by the County Canvassing Board of Clinton County and is now on file in my office.

+ Rakers Mary

Mary Rakers, Clinton County Clerk



City Of Trenton, Ward 1

Dated: Friday, April 24th, 2015 Issued by:

Mary Rakers

VOTERS	зт			ЛЕ	
REGISTERED	BALLOTS CAS	TURNOUT	No Candidate	SCOTT MOHN (Write-in) Independent	
0	0	0.00%	0	0	
749	104	13.89%	0	6	
749	104	13.89%	0	6	
749	104	13.89%	0	6	
749	104	13.89%	0	6	
	0 749 749 749	SBALL SECURIC 0 0 749 104 749 104 749 104	G SY Information 0 0 0.00% 749 104 13.89% 749 104 13.89% 749 104 13.89%	No D SE L <thl< th=""> L L L</thl<>	Molecular Molecular <t< td=""></t<>

City Of Trenton, Ward 1 For Alderman (To Serve An Unexpired 2-Year Term) (Vote for ONE)

City Of Trenton, Ward 1

I, Mary Rakers, Clinton County Clerk, do hereby certify that the above is a correct copy of the Canvass of votes cast at the Consolidated Election held in Clinton County on Tuesday, April 7, 2015. This canvass was made by the County Canvassing Board of Clinton County and is now on file in my office.

Mary Rakers

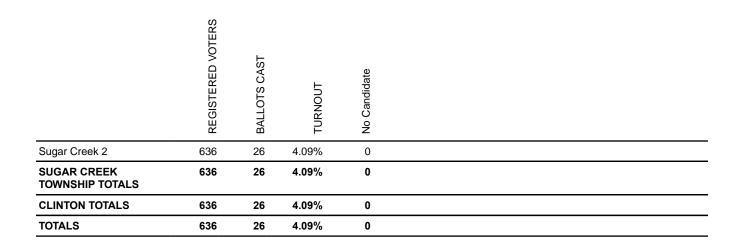
Mary Rakers, Clinton County Clerk



City Of Trenton, Ward 2

Dated: Friday, April 24th, 2015 Issued by:

Mary Rakers



City Of Trenton, Ward 2

I, Mary Rakers, Clinton County Clerk, do hereby certify that the above is a correct copy of the Canvass of votes cast at the Consolidated Election held in Clinton County on Tuesday, April 7, 2015. This canvass was made by the County Canvassing Board of Clinton County and is now on file in my office.

Mary Rakers

Mary Rakers, Clinton County Clerk



City Of Trenton, Ward 3

Dated: Friday, April 24th, 2015 Issued by:

Mary Rakers

City Of Trenton, Ward 3 For Alderman (Vote for ONE)

	REGISTERED VOTERS	BALLOTS CAST	TURNOUT	STEVEN RONALD HOOKER Independent	
Sugar Creek 3	536	40	7.46%	33	
SUGAR CREEK TOWNSHIP TOTALS	536	40	7.46%	33	
CLINTON TOTALS	536	40	7.46%	33	
TOTALS	536	40	7.46%	33	

City Of Trenton, Ward 3 For Alderman (To Serve An Unexpired 2-Year Term) (Vote for ONE)

	REGISTERED VOTERS	BALLOTS CAST	TURNOUT	ANDREW SIMS Independent	
Sugar Creek 3	536	40	7.46%	36	
SUGAR CREEK TOWNSHIP TOTALS	536	40	7.46%	36	
CLINTON TOTALS	536	40	7.46%	36	
TOTALS	536	40	7.46%	36	

City Of Trenton, Ward 3

I, Mary Rakers, Clinton County Clerk, do hereby certify that the above is a correct copy of the Canvass of votes cast at the Consolidated Election held in Clinton County on Tuesday, April 7, 2015. This canvass was made by the County Canvassing Board of Clinton County and is now on file in my office.

Mary Rakers

Mary Rakers, Clinton County Clerk



Village Of Albers

Dated: Friday, April 24th, 2015 Issued by:

Mary Rakers

Consolidated Election April 7, 2015

Village Of Albers For Village Trustee (Vote for not more than THREE)

Mary Rakers
Clinton County Clerk

	REGISTERED VOTERS	BALLOTS CAST	TURNOUT	MICHAEL W. MCDERMID Independent	DENNIS BEHRMANN Independent	SCOTT ATHMER Independent	
Lookingglass 4	776	147	18.94%	92	106	115	
LOOKINGGLASS TOWNSHIP TOTALS	776	147	18. 94 %	92	106	115	
CLINTON TOTALS	776	147	18.94%	92	106	115	
TOTALS	776	147	18.94%	92	106	115	

	REGISTERED VOTERS	BALLOTS CAST	TURNOUT	RICHARD L. BACKES, JR Independent	
Lookingglass 4	776	147	18.94%	117	
LOOKINGGLASS TOWNSHIP TOTALS	776	147	18. 94 %	117	
CLINTON TOTALS	776	147	18.94%	117	
TOTALS	776	147	18.94%	117	

Village Of Albers

I, Mary Rakers, Clinton County Clerk, do hereby certify that the above is a correct copy of the Canvass of votes cast at the Consolidated Election held in Clinton County on Tuesday, April 7, 2015. This canvass was made by the County Canvassing Board of Clinton County and is now on file in my office.

Mary Rakers

Mary Rakers, Clinton County Clerk



Aviston Park District

Dated: Friday, April 24th, 2015 Issued by:

Mary Rakers

Aviston Park District For Park Trustee (Vote for not more than FOUR)

	REGISTERED VOTERS	BALLOTS CAST	TURNOUT	ART BRAUNDMEIER Independent	GARY LEWIS Independent	DIRK SPEARS Independent	DUSTIN NELSON Independent	
Sugar Creek 1	863	66	7.65%	62	47	55	46	
Sugar Creek 2	2	0	0.00%	0	0	0	0	
Sugar Creek 5	816	60	7.35%	51	45	47	38	
SUGAR CREEK TOWNSHIP TOTALS	1,681	126	7.50%	113	92	102	84	
Breese 1	9	3	33.33%	3	3	3	2	
Breese 2	69	1	1.45%	1	1	1	1	
Breese 4	59	7	11.86%	5	4	6	5	
BREESE TOWNSHIP TOTALS	137	11	8.03%	9	8	10	8	
CLINTON TOTALS	1,818	137	7.54%	122	100	112	92	
TOTALS	1,818	137	7.54%	122	100	112	92	

Aviston Park District

I, Mary Rakers, Clinton County Clerk, do hereby certify that the above is a correct copy of the Canvass of votes cast at the Consolidated Election held in Clinton County on Tuesday, April 7, 2015. This canvass was made by the County Canvassing Board of Clinton County and is now on file in my office.

Mary Rakers

Mary Rakers, Clinton County Clerk



Village Of Aviston

Dated: Friday, April 24th, 2015 Issued by:

Mary Rakers

Village Of Aviston For Village Trustee (Vote for not more than THREE)

	REGISTERED VOTERS	BALLOTS CAST	TURNOUT	KURT SCHMITZ Independent	GARY "GERARD" LITTEKEN Independent	MICHAEL KAMPWERTH Independent	
Sugar Creek 1	756	59	7.80%	50	38	47	
Sugar Creek 5	652	50	7.67%	44	30	37	
SUGAR CREEK TOWNSHIP TOTALS	1,408	109	7.74%	94	68	84	
CLINTON TOTALS	1,408	109	7.74%	94	68	84	
TOTALS	1,408	109	7.74%	94	68	84	

Village Of Aviston

I, Mary Rakers, Clinton County Clerk, do hereby certify that the above is a correct copy of the Canvass of votes cast at the Consolidated Election held in Clinton County on Tuesday, April 7, 2015. This canvass was made by the County Canvassing Board of Clinton County and is now on file in my office.

Mary Rakers

Mary Rakers, Clinton County Clerk



Village Of Bartelso

Dated: Friday, April 24th, 2015 Issued by:

Mary Rakers

Village Of Bartelso For Village Clerk (To Serve An Unexpired 2-Year Term) (Vote for ONE)

	REGISTERED VOTERS	BALLOTS CAST	TURNOUT	MIKE GEBKE Independent	
Santa Fe	440	96	21.82%	79	
SANTA FE TOWNSHIP TOTALS	440	96	21.82%	79	
CLINTON TOTALS	440	96	21.82%	79	
TOTALS	440	96	21.82%	79	

Village Of Bartelso For Village Trustee (Vote for not more than THREE)

	REGISTERED VOTERS	BALLOTS CAST	TURNOUT	STEVEN HUEGEN Independent	DANIEL WINKELER Independent	CRAIG KOOPMANN Independent	WILLIAM F. KENNEDY Independent	
Santa Fe	440	96	21.82%	46	72	70	54	
SANTA FE TOWNSHIP TOTALS	440	96	21.82%	46	72	70	54	
CLINTON TOTALS	440	96	21.82%	46	72	70	54	
TOTALS	440	96	21.82%	46	72	70	54	

Village Of Bartelso For Village Trustee (To Serve An Unexpired 2-year term) (Vote for ONE)

	REGISTERED VOTERS	BALLOTS CAST	TURNOUT	MIKE TOENNIES Independent	
Santa Fe	440	96	21.82%	83	
SANTA FE TOWNSHIP TOTALS	440	96	21.82%	83	
CLINTON TOTALS	440	96	21.82%	83	
TOTALS	440	96	21.82%	83	

Village Of Bartelso

I, Mary Rakers, Clinton County Clerk, do hereby certify that the above is a correct copy of the Canvass of votes cast at the Consolidated Election held in Clinton County on Tuesday, April 7, 2015. This canvass was made by the County Canvassing Board of Clinton County and is now on file in my office.

Mary Rakers

Mary Rakers, Clinton County Clerk



Village Of Beckemeyer

Dated: Friday, April 24th, 2015 Issued by:

Mary Rakers

	REGISTERED VOTERS	BALLOTS CAST	TURNOUT	DENNIS RAKERS Independent	JOSH MENSING Independent	LUCAS BAKER Independent	
Wade 1	212	70	33.02%	42	54	48	
Wade 2	435	122	28.05%	78	90	83	
WADE TOWNSHIP TOTALS	647	192	29.68%	120	144	131	
CLINTON TOTALS	647	192	29.68%	120	144	131	
TOTALS	647	192	29.68%	120	144	131	

Village Of Beckemeyer

I, Mary Rakers, Clinton County Clerk, do hereby certify that the above is a correct copy of the Canvass of votes cast at the Consolidated Election held in Clinton County on Tuesday, April 7, 2015. This canvass was made by the County Canvassing Board of Clinton County and is now on file in my office.

Mary Rakers

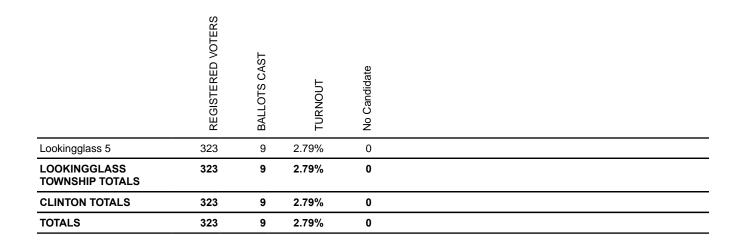
Mary Rakers, Clinton County Clerk



Village Of Damiansville

Dated: Friday, April 24th, 2015 Issued by:

Mary Rakers



Village Of Damiansville

I, Mary Rakers, Clinton County Clerk, do hereby certify that the above is a correct copy of the Canvass of votes cast at the Consolidated Election held in Clinton County on Tuesday, April 7, 2015. This canvass was made by the County Canvassing Board of Clinton County and is now on file in my office.

Mary Rakers

Mary Rakers, Clinton County Clerk



Village Of Germantown

Dated: Friday, April 24th, 2015 Issued by:

Mary Rakers

Village Of Germantown For Village Trustee (To Serve An Unexpired 2-Year Term) (Vote for ONE)

	REGISTERED VOTERS	BALLOTS CAST	TURNOUT	KENNETH J. ALBERS Independent	
Germantown 1	547	60	10.97%	59	
Germantown 2	363	19	5.23%	18	
GERMANTOWN TOWNSHIP TOTALS	910	79	8.68%	77	
CLINTON TOTALS	910	79	8.68%	77	
TOTALS	910	79	8.68%	77	

	REGISTERED VOTERS	BALLOTS CAST	TURNOUT	JERALD SCHROEDER Independent	FRED R. LUCAS, JR. Independent	KEN BRAUER Independent	
Germantown 1	547	60	10.97%	57	51	54	
Germantown 2	363	19	5.23%	14	12	15	
GERMANTOWN TOWNSHIP TOTALS	910	79	8.68%	71	63	69	
CLINTON TOTALS	910	79	8.68%	71	63	69	
TOTALS	910	79	8.68%	71	63	69	

Village Of Germantown

I, Mary Rakers, Clinton County Clerk, do hereby certify that the above is a correct copy of the Canvass of votes cast at the Consolidated Election held in Clinton County on Tuesday, April 7, 2015. This canvass was made by the County Canvassing Board of Clinton County and is now on file in my office.

Mary Rakers

Mary Rakers, Clinton County Clerk




Village Of Hoffman

Dated: Friday, April 24th, 2015 Issued by:

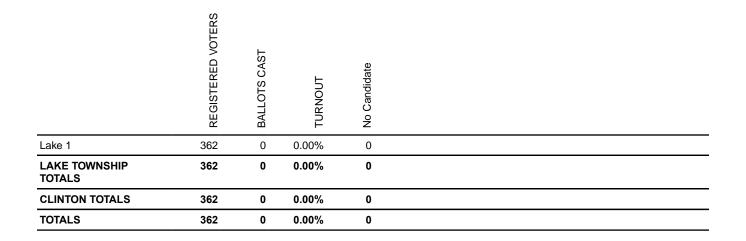
Mary Rakers

	REGISTERED	BALLOTS CAST	TURNOUT	WILLIAM GUIL Independent	
Lake 1	362	37	10.22%	33	
LAKE TOWNSHIP TOTALS	362	37	10.22%	33	
CLINTON TOTALS	362	37	10.22%	33	
TOTALS	362	37	10.22%	33	



	REGISTERED VOTERS	BALLOTS CAST	TURNOUT	BRIAN ATCHISON Independent	JAIME SPITTLER Independent	
Lake 1	362	37	10.22%	34	31	
LAKE TOWNSHIP TOTALS	362	37	10.22%	34	31	
CLINTON TOTALS	362	37	10.22%	34	31	
TOTALS	362	37	10.22%	34	31	

Village Of Hoffman For Village Trustee (To Serve An Unexpired 2-year term) (Vote for ONE)



Village Of Hoffman

I, Mary Rakers, Clinton County Clerk, do hereby certify that the above is a correct copy of the Canvass of votes cast at the Consolidated Election held in Clinton County on Tuesday, April 7, 2015. This canvass was made by the County Canvassing Board of Clinton County and is now on file in my office.

Mary Rakers

Mary Rakers, Clinton County Clerk



Village Of Huey

Dated: Friday, April 24th, 2015 Issued by:

Mary Rakers

Village Of Huey For Village Trustee (Vote for not more than THREE)

	REGISTERED VOTERS	BALLOTS CAST	TURNOUT	BRET HENKEL Independent	BRIAN JANSEN Independent	LARRY MORGAN Independent	
Clement	115	19	16.52%	15	14	11	
CLEMENT TOWNSHIP TOTALS	115	19	16.52%	15	14	11	
CLINTON TOTALS	115	19	16.52%	15	14	11	
TOTALS	115	19	16.52%	15	14	11	

Village Of Huey

I, Mary Rakers, Clinton County Clerk, do hereby certify that the above is a correct copy of the Canvass of votes cast at the Consolidated Election held in Clinton County on Tuesday, April 7, 2015. This canvass was made by the County Canvassing Board of Clinton County and is now on file in my office.

Mary Rakers

Mary Rakers, Clinton County Clerk



Village Of Keyesport

Dated: Friday, April 24th, 2015 Issued by:

Mary Rakers

Village Of Keyesport For Village Trustee (Vote for not more than THREE)

BOND TOTALS	0	48	0.00%	32	23	39	26	
Tamalco 2	0	48	0.00%	32	23	39	26	
CLINTON TOTALS	150	47	31.33%	29	22	25	17	
IRISHTOWN TOWNSHIP TOTALS	150	47	31.33%	29	22	25	17	
Irishtown 1	150	47	31.33%	29	22	25	17	
	REGISTERED VOTERS	BALLOTS CAST	TURNOUT	TRICIA RICH Independent	LARRY EDWARDS Independent	PAUL R. BAILEY Independent	JOHN S. TUTZA, SR. Independent	

	REGISTERED VOTERS	BALLOTS CAST	TURNOUT	JOHN M. BLANKENSHIP Independent	
Irishtown 1	150	47	31.33%	34	
IRISHTOWN TOWNSHIP TOTALS	150	47	31.33%	34	
CLINTON TOTALS	150	47	31.33%	34	
Tamalco 2	0	48	0.00%	38	
BOND TOTALS	0	48	0.00%	38	
TOTALS	150	95	63.33%	72	

Village Of Keyesport

I, Mary Rakers, Clinton County Clerk, do hereby certify that the above is a correct copy of the Canvass of votes cast at the Consolidated Election held in Clinton County on Tuesday, April 7, 2015. This canvass was made by the County Canvassing Board of Clinton County and is now on file in my office.

Mary Rakers

Mary Rakers, Clinton County Clerk



Village Of New Baden

Dated: Friday, April 24th, 2015 Issued by:

Mary Rakers

Village Of New Baden For Village Trustee (Vote for not more than THREE)

	REGISTERED VOTERS	BALLOTS CAST	TURNOUT	WILLIAM E. MALINA Independent	JORDAN PETTIBONE Independent	JONATHAN L. GUNN Independent	
Lookingglass 1	1,039	241	23.20%	147	161	180	
Lookingglass 2	379	52	13.72%	28	32	37	
Lookingglass 6	622	130	20.90%	86	76	87	
LOOKINGGLASS TOWNSHIP TOTALS	2,040	423	20.74%	261	269	304	
CLINTON TOTALS	2,040	423	20.74%	261	269	304	
Mascoutah 1	159	11	6.92%	4	8	10	
ST. CLAIR TOTALS	159	11	6.92%	4	8	10	
TOTALS	2,199	434	19.74%	265	277	314	

Village Of New Baden For Library Trustee (To Serve A Full 6-Year Term) (Vote for not more than TWO)

	REGISTERED VOTERS	BALLOTS CAST	TURNOUT	MARTHA CACHOLA Independent	JEANICE ANDERSON Independent	
Lookingglass 1	1,039	241	23.20%	164	181	
Lookingglass 2	379	52	13.72%	37	36	
Lookingglass 6	622	130	20.90%	85	90	
LOOKINGGLASS TOWNSHIP TOTALS	2,040	423	20.74%	286	307	
CLINTON TOTALS	2,040	423	20.74%	286	307	
Mascoutah 1	159	11	6.92%	9	6	
ST. CLAIR TOTALS	159	11	6.92%	9	6	
TOTALS	2,199	434	19.74%	295	313	

Village Of New Baden For Library Trustee (To Serve An Unexpired 2-Year Term) (Vote for ONE)

	REGISTERED VOTERS	BALLOTS CAST	TURNOUT	No Candidate	
Lookingglass 1	1,039	77	7.41%	0	
Lookingglass 2	379	1	0.26%	0	
Lookingglass 6	622	68	10.93%	0	
LOOKINGGLASS TOWNSHIP TOTALS	2,040	146	7.16%	0	
CLINTON TOTALS	2,040	146	7.16%	0	
Mascoutah 1	159	0	0.00%	0	
ST. CLAIR TOTALS	159	0	0.00%	0	
TOTALS	2,199	146	6.64%	0	

Village Of New Baden For Library Trustee (To Serve An Unexpired 4-Year Term) (Vote for not more than TWO)

	REGISTERED VOTERS	BALLOTS CAST	TURNOUT	DIANE L. HOERCHLER Independent	VINCENT A. HAUN Independent	
Lookingglass 1	1,039	241	23.20%	185	149	
Lookingglass 2	379	52	13.72%	43	28	
Lookingglass 6	622	130	20.90%	106	73	
LOOKINGGLASS TOWNSHIP TOTALS	2,040	423	20.74%	334	250	
CLINTON TOTALS	2,040	423	20.74%	334	250	
Mascoutah 1	159	11	6.92%	8	7	
ST. CLAIR TOTALS	159	11	6.92%	8	7	
TOTALS	2,199	434	19.74%	342	257	

	REGISTERED VOTERS	BALLOTS CAST	TURNOUT	YES	ON	
Lookingglass 1	1,039	241	23.20%	80	161	
Lookingglass 2	379	52	13.72%	18	34	
Lookingglass 6	622	130	20.90%	52	78	
LOOKINGGLASS TOWNSHIP TOTALS	2,040	423	20.74%	150	273	
CLINTON TOTALS	2,040	423	20.74%	150	273	
Mascoutah 1	159	11	6.92%	1	10	
ST. CLAIR TOTALS	159	11	6.92%	1	10	
TOTALS	2,199	434	19.74%	151	283	

Village Of New Baden

I, Mary Rakers, Clinton County Clerk, do hereby certify that the above is a correct copy of the Canvass of votes cast at the Consolidated Election held in Clinton County on Tuesday, April 7, 2015. This canvass was made by the County Canvassing Board of Clinton County and is now on file in my office.

Mary Rakers

Mary Rakers, Clinton County Clerk



Germantown Park District

Dated: Friday, April 24th, 2015 Issued by:

Mary Rakers

	REGISTERED	BALLOTS CAST	TURNOUT	No Candidate	
Germantown 1	549	8	1.46%	0	
Germantown 2	364	0	0.00%	0	
GERMANTOWN TOWNSHIP TOTALS	913	8	0.88%	0	
CLINTON TOTALS	913	8	0.88%	0	
TOTALS	913	8	0.88%	0	

Germantown Park District

I, Mary Rakers, Clinton County Clerk, do hereby certify that the above is a correct copy of the Canvass of votes cast at the Consolidated Election held in Clinton County on Tuesday, April 7, 2015. This canvass was made by the County Canvassing Board of Clinton County and is now on file in my office.

Mary Rakers

Mary Rakers, Clinton County Clerk



Germantown Library District

Dated: Friday, April 24th, 2015 Issued by:

Mary Rakers

Germantown Library District For Library Trustee (To Serve A Full 4-Year Term) (Vote for not more than FOUR)

(Ti

	REGISTERED VOTERS	BALLOTS CAST	TURNOUT	REBECCA BECKMANN Independent	BRENDA THEISING Independent	JOAN M. GEBKE Independent	FRANCESCA E. HOLTMANN Independent	
Breese 2	38	1	2.63%	1	1	1	1	
BREESE TOWNSHIP TOTALS	38	1	2.63%	1	1	1	1	
Germantown 1	842	81	9.62%	72	74	70	64	
Germantown 2	544	26	4.78%	15	21	17	12	
GERMANTOWN TOWNSHIP TOTALS	1,386	107	7.72%	87	95	87	76	
CLINTON TOTALS	1,424	108	7.58%	88	96	88	77	
TOTALS	1,424	108	7.58%	88	96	88	77	

Germantown Library District

I, Mary Rakers, Clinton County Clerk, do hereby certify that the above is a correct copy of the Canvass of votes cast at the Consolidated Election held in Clinton County on Tuesday, April 7, 2015. This canvass was made by the County Canvassing Board of Clinton County and is now on file in my office.

Mary Rakers

Mary Rakers, Clinton County Clerk



Breese SD 12

Dated: Friday, April 24th, 2015 Issued by:

Mary Rakers

Breese SD 12 For Members of the Board of Education (To Serve a Full 4-Year Term) (Vote for not more than FOUR)

	REGISTERED VOTERS	BALLOTS CAST	TURNOUT	TOWNSHIP 2N RANGE 4W BRIAN A. TAYLOR	LISA WISE	KOREEN L. "KOR!" VOSS	ANNE DAVIS	LORETTA KREKE (Write-in)	CANDACE M. DETMER (Write-in)	
St Rose 1	40	14	35.00%	11	6	11	7	5	1	
St Rose 2	90	19	21.11%	16	15	17	14	1	0	
ST. ROSE TOWNSHIP TOTALS	130	33	25.38%	27	21	28	21	6	1	
Wheatfield	201	66	32.84%	54	46	49	46	3	2	
WHEATFIELD TOWNSHIP TOTALS	201	66	32.84%	54	46	49	46	3	2	
Breese 1	843	264	31.32%	191	176	191	180	6	1	
Breese 2	763	271	35.52%	186	174	178	167	4	3	
Breese 3	1,177	515	43.76%	322	294	332	282	8	4	
Breese 4	959	353	36.81%	230	226	249	214	5	3	
BREESE TOWNSHIP TOTALS	3,742	1,403	37.49%	929	870	950	843	23	11	
Wade 1	303	103	33.99%	64	72	62	61	6	0	
Wade 2	589	166	28.18%	96	117	99	89	4	1	
WADE TOWNSHIP TOTALS	892	269	30.16%	160	189	161	150	10	1	
Santa Fe	4	0	0.00%	0	0	0	0	0	0	
SANTA FE TOWNSHIP TOTALS	4	0	0.00%	0	0	0	0	0	0	
CLINTON TOTALS	4,969	1,771	35.64%	1,170	1,126	1,188	1,060	42	15	
Burgess 2	0	12	0.00%	7	10	7	3	0	0	
BOND TOTALS	0	12	0.00%	7	10	7	3	0	0	
TOTALS	4,969	1,783	35.88%	1,177	1,136	1,195	1,063	42	15	

	REGISTERED VOTERS	BALLOTS CAST	TURNOUT	ΥES	ON
St Rose 1	40	14	35.00%	5	9
St Rose 2	90	19	21.11%	6	13
ST. ROSE TOWNSHIP TOTALS	130	33	25.38%	11	22
Wheatfield	201	66	32.84%	35	31
WHEATFIELD TOWNSHIP TOTALS	201	66	32.84%	35	31
Breese 1	843	264	31.32%	147	116
Breese 2	763	271	35.52%	89	181
Breese 3	1,177	515	43.76%	167	346
Breese 4	959	353	36.81%	155	198
BREESE TOWNSHIP TOTALS	3,742	1,403	37.49%	558	841
Wade 1	303	103	33.99%	59	44
Wade 2	589	166	28.18%	78	85
WADE TOWNSHIP TOTALS	892	269	30.16%	137	129
Santa Fe	4	0	0.00%	0	0
SANTA FE TOWNSHIP TOTALS	4	0	0.00%	0	0
CLINTON TOTALS	4,969	1,771	35.64%	741	1,023
TOTALS	4,969	1,771	35.64%	741	1,023
BOND TOTALS	86	12	75.00%	9	3
TOTALS	86	12	75.00%	9	3
TOTALS	5,055	1,783	35.64%	750	1,026

Breese SD 12

I, Mary Rakers, Clinton County Clerk, do hereby certify that the above is a correct copy of the Canvass of votes cast at the Consolidated Election held in Clinton County on Tuesday, April 7, 2015. This canvass was made by the County Canvassing Board of Clinton County and is now on file in my office.

Mary Rakers

Mary Rakers, Clinton County Clerk



St. Rose GSD 14-15

Dated: Friday, April 24th, 2015 Issued by:

Mary Rakers

St. Rose GSD 14-15 For Members Of The Board Of Education (To Serve A Full 4-Year Term) (Vote for not more than THREE)

	REGISTERED VOTERS	BALLOTS CAST	TURNOUT	JILL N. VONDER HAAR	EMILY HENRICHS	GREG JECKSTADT (Write-in)	
St Rose 1	702	69	9.83%	67	59	11	
St Rose 2	204	15	7.35%	11	11	4	
ST. ROSE TOWNSHIP TOTALS	906	84	9.27%	78	70	15	
Breese 4	28	5	17.86%	4	5	0	
BREESE TOWNSHIP TOTALS	28	5	17.86%	4	5	0	
CLINTON TOTALS	934	89	9.53%	82	75	15	
Helvetia 1	0	0	0.00%	0	0	0	
MADISON TOTALS	0	0	0.00%	0	0	0	
TOTALS	934	89	9.53%	82	75	15	

St. Rose GSD 14-15

I, Mary Rakers, Clinton County Clerk, do hereby certify that the above is a correct copy of the Canvass of votes cast at the Consolidated Election held in Clinton County on Tuesday, April 7, 2015. This canvass was made by the County Canvassing Board of Clinton County and is now on file in my office.

Mary Rakers

Mary Rakers, Clinton County Clerk



Aviston SD 21

Dated: Friday, April 24th, 2015 Issued by:

Mary Rakers

Consolidated Election April 7, 2015 Mary Rakers

Clinton County Clerk

Aviston SD 21 For Members Of The Board Of Education (To Serve A Full 4-Year Term) (Vote for not more than THREE)

	REGISTERED VOTERS	BALLOTS CAST	TURNOUT	BRADLEY THOMAS EVERSGERD	KRISTI MARIE TOENNIES	DOUGLAS A. ESS	
Sugar Creek 1	863	66	7.65%	55	50	58	
Sugar Creek 2	2	0	0.00%	0	0	0	
Sugar Creek 5	816	60	7.35%	49	51	47	
SUGAR CREEK TOWNSHIP TOTALS	1,681	126	7.50%	104	101	105	
Breese 1	9	3	33.33%	3	3	2	
					•		
Breese 2	69	1	1.45%	1	1	1	
Breese 2 Breese 4	69 59	1 7	1.45% 11.86%	1 6			
					1	1	
Breese 4 BREESE TOWNSHIP	59	7	11.86%	6	1 6	1 7	
Breese 4 BREESE TOWNSHIP TOTALS	59 137	7 11	11.86% 8.03%	6 10	1 6 10	1 7 10	
Breese 4 BREESE TOWNSHIP TOTALS CLINTON TOTALS	59 137 1,818	7 11 137	11.86% 8.03% 7.54%	6 10 114	1 6 10 111	1 7 10 115	

Aviston SD 21

I, Mary Rakers, Clinton County Clerk, do hereby certify that the above is a correct copy of the Canvass of votes cast at the Consolidated Election held in Clinton County on Tuesday, April 7, 2015. This canvass was made by the County Canvassing Board of Clinton County and is now on file in my office.

Mary Rakers

Mary Rakers, Clinton County Clerk



Willow Grove SD 46

Dated: Friday, April 24th, 2015 Issued by:

Mary Rakers

Willow Grove SD 46 For Members Of The Board Of Education (To Serve An Unexpired 2-Year Term) (Vote for not more than TWO)

	REGISTERED VOTERS	BALLOTS CAST	TURNOUT	No Candidate	
Brookside 1	240	23	9.58%	0	
Brookside 2	144	3	2.08%	0	
Brookside 3	185	4	2.16%	0	
Brookside 4	337	27	8.01%	0	
Brookside 5	99	3	3.03%	0	
BROOKSIDE TOWNSHIP TOTALS	1,005	60	5.97%	0	
CLINTON TOTALS	1,005	60	5.97%	0	
TOTALS	1,005	60	5.97%	0	

Willow Grove SD 46 For Members Of The Board Of Education (To Serve A Full 4-Year Term) (Vote for not more than FOUR)

	REGISTERED VOTERS	BALLOTS CAST	TURNOUT	PATRICIA PEECK	CHRISTINE M. HUNT	DANA R. LAMB	CLAY BEAVER	STACI WOOLDRIDGE	JOHN TOEDTE	
Brookside 1	240	39	16.25%	24	17	14	32	14	34	
Brookside 2	144	18	12.50%	15	14	14	8	7	9	
Brookside 3	185	21	11.35%	12	14	13	14	11	17	
Brookside 4	337	77	22.85%	44	40	44	58	31	53	
Brookside 5	99	18	18.18%	5	9	7	5	7	4	
BROOKSIDE TOWNSHIP TOTALS	1,005	173	17.21%	100	94	92	117	70	117	
CLINTON TOTALS	1,005	173	17.21%	100	94	92	117	70	117	
Irvington 2	16	2	12.50%	2	0	1	2	1	2	
WASHINGTON TOTALS	16	2	12.50%	2	0	1	2	1	2	
TOTALS	1,021	175	17.14%	102	94	93	119	71	119	

Willow Grove SD 46

I, Mary Rakers, Clinton County Clerk, do hereby certify that the above is a correct copy of the Canvass of votes cast at the Consolidated Election held in Clinton County on Tuesday, April 7, 2015. This canvass was made by the County Canvassing Board of Clinton County and is now on file in my office.

Mary Rakers

Mary Rakers, Clinton County Clerk



Bartelso GSD 57

Dated: Friday, April 24th, 2015 Issued by:

Mary Rakers

Bartelso GSD 57 For Members Of The Board Of Education (To Serve A Full 4-Year Term) (Vote for not more than FOUR)

	REGISTERED VOTERS	BALLOTS CAST	TURNOUT	BRIAN W. PATTON	TANYA KAMPWERTH	JILL DAUGHERTY	MICHELLE VAREL	JODY L. GRAWE	
Wade 2	13	7	53.85%	4	6	5	4	0	
WADE TOWNSHIP TOTALS	13	7	53.85%	4	6	5	4	0	
Germantown 1	76	8	10.53%	5	5	5	4	2	
GERMANTOWN TOWNSHIP TOTALS	76	8	10.53%	5	5	5	4	2	
Santa Fe	725	140	19.31%	75	101	91	117	109	
SANTA FE TOWNSHIP TOTALS	725	140	19.31%	75	101	91	117	109	
CLINTON TOTALS	814	155	19.04%	84	112	101	125	111	
TOTALS	814	155	19.04%	84	112	101	125	111	

Bartelso GSD 57

I, Mary Rakers, Clinton County Clerk, do hereby certify that the above is a correct copy of the Canvass of votes cast at the Consolidated Election held in Clinton County on Tuesday, April 7, 2015. This canvass was made by the County Canvassing Board of Clinton County and is now on file in my office.

Mary Rakers

Mary Rakers, Clinton County Clerk



Germantown GSD 60

Dated: Friday, April 24th, 2015 Issued by:

Mary Rakers

Consolidated Election April 7, 2015 Mary Rakers

Clinton County Clerk

Germantown GSD 60 For Members Of The Board Of Education (To Serve A Full 4-Year Term) (Vote for not more than FOUR)

	REGISTERED VOTERS	BALLOTS CAST	TURNOUT	MARK KOHNEN	ANGIE JANSEN	SHANNON KAMPWERTH	AMY HAAKE HEMKER	
Breese 2	38	1	2.63%	1	1	1	1	
BREESE TOWNSHIP TOTALS	38	1	2.63%	1	1	1	1	
Germantown 1	842	81	9.62%	75	73	73	67	
Germantown 2	544	26	4.78%	15	20	18	20	
GERMANTOWN TOWNSHIP TOTALS	1,386	107	7.72%	90	93	91	87	
CLINTON TOTALS	1,424	108	7.58%	91	94	92	88	
TOTALS	1,424	108	7.58%	91	94	92	88	

Germantown GSD 60

I, Mary Rakers, Clinton County Clerk, do hereby certify that the above is a correct copy of the Canvass of votes cast at the Consolidated Election held in Clinton County on Tuesday, April 7, 2015. This canvass was made by the County Canvassing Board of Clinton County and is now on file in my office.

Mary Rakers

Mary Rakers, Clinton County Clerk



Damiansville GSD 62

Dated: Friday, April 24th, 2015 Issued by:

Mary Rakers

Damiansville GSD 62 For Members Of The Board Of Education (To Serve A Full 4-Year Term) (Vote for not more than FOUR)

	REGISTERED VOTERS	BALLOTS CAST	TURNOUT	CHRISTOPHER S. BRANDMEYER	DONNA GOEBEL	SUSAN LYNCH	MIKE CARAKER	
Lookingglass 2	7	1	14.29%	1	1	1	1	
Lookingglass 3	16	1	6.25%	1	1	1	1	
Lookingglass 4	2	0	0.00%	0	0	0	0	
Lookingglass 5	504	45	8.93%	42	41	38	37	
LOOKINGGLASS TOWNSHIP TOTALS	529	47	8.88%	44	43	40	39	
Germantown 1	0	0	0.00%	0	0	0	0	
Germantown 2	31	1	3.23%	1	1	1	1	
GERMANTOWN TOWNSHIP TOTALS	31	1	3.23%	1	1	1	1	
CLINTON TOTALS	560	48	8.57%	45	44	41	40	
TOTALS	560	48	8.57%	45	44	41	40	

Damiansville GSD 62

I, Mary Rakers, Clinton County Clerk, do hereby certify that the above is a correct copy of the Canvass of votes cast at the Consolidated Election held in Clinton County on Tuesday, April 7, 2015. This canvass was made by the County Canvassing Board of Clinton County and is now on file in my office.

Mary Rakers

Mary Rakers, Clinton County Clerk



Albers GSD 63

Dated: Friday, April 24th, 2015 Issued by:

Mary Rakers

Albers GSD 63 For Members of the Board of Education (To Serve a Full 4-Year Term) (Vote for not more than THREE)

	REGISTERED VOTERS	BALLOTS CAST	TURNOUT	CRISSY TOENNIES	JAMIE BEHRMAN JUNG	MARSHALL LUCAS	THOMAS A. BROECKLING	
Sugar Creek 5	13	0	0.00%	0	0	0	0	
SUGAR CREEK TOWNSHIP TOTALS	13	0	0.00%	0	0	0	0	
Breese 2	4	0	0.00%	0	0	0	0	
BREESE TOWNSHIP TOTALS	4	0	0.00%	0	0	0	0	
Lookingglass 4	920	156	16.96%	121	63	107	119	
LOOKINGGLASS TOWNSHIP TOTALS	920	156	16.96%	121	63	107	119	
Germantown 2	9	0	0.00%	0	0	0	0	
GERMANTOWN TOWNSHIP TOTALS	9	0	0.00%	0	0	0	0	
CLINTON TOTALS	946	156	16.49%	121	63	107	119	
TOTALS	946	156	16.49%	121	63	107	119	

Albers GSD 63

I, Mary Rakers, Clinton County Clerk, do hereby certify that the above is a correct copy of the Canvass of votes cast at the Consolidated Election held in Clinton County on Tuesday, April 7, 2015. This canvass was made by the County Canvassing Board of Clinton County and is now on file in my office.

Mary Rakers

Mary Rakers, Clinton County Clerk



North Wamac SD 186

Dated: Friday, April 24th, 2015 Issued by:

Mary Rakers

North Wamac SD 186 For Members Of The Board Of Education (To Serve An Unexpired 2-Year Term) (Vote for not more than THREE)

	REGISTERED VOTERS	BALLOTS CAST	TURNOUT	No Candidate	
Brookside 3	307	1	0.33%	0	
BROOKSIDE TOWNSHIP TOTALS	307	1	0.33%	0	
CLINTON TOTALS	307	1	0.33%	0	
Irvington 2	151	0	0.00%	0	
WASHINGTON TOTALS	151	0	0.00%	0	
Centralia 10	21	0	0.00%	0	
MARION TOTALS	21	0	0.00%	0	
TOTALS	479	1	0.21%	0	

	REGISTERED VOTERS	BALLOTS CAST	TURNOUT	NORMAN FAULKNER	
Brookside 3	307	15	4.89%	14	
BROOKSIDE TOWNSHIP TOTALS	307	15	4.89%	14	
CLINTON TOTALS	307	15	4.89%	14	
Irvington 2	151	15	9.93%	15	
WASHINGTON TOTALS	151	15	9.93%	15	
Centralia 10	21	0	0.00%	0	
MARION TOTALS	21	0	0.00%	0	
TOTALS	479	30	6.26%	29	

North Wamac SD 186

I, Mary Rakers, Clinton County Clerk, do hereby certify that the above is a correct copy of the Canvass of votes cast at the Consolidated Election held in Clinton County on Tuesday, April 7, 2015. This canvass was made by the County Canvassing Board of Clinton County and is now on file in my office.

Mary Rakers

Mary Rakers, Clinton County Clerk



Carlyle CUSD 1

Dated: Friday, April 24th, 2015 Issued by:

Mary Rakers

Consolidated Election

April 7, 2015 Mary Rakers Clinton County Clerk

Carlyle CUSD 1 For Members Of The Board Of Education (To Serve A Full 4-Year Term) (Vote for not more than FOUR)

	REGISTERED VOTERS	BALLOTS CAST	TURNOUT	TOWNSHIP 2N RANGE 2W JIMMY ROSE	JASON BRINKMANN	TOWNSHIP 2N RANGE 1W LAURA JANSEN	TOWNSHIP 3N RANGE 2W TERRY KAMPWERTH	STEVE HOFFMANN	JAMES ROBERT GOLDER, JR.	
Wheatfield	155	31	20.00%	12	16	12	26	22	18	
WHEATFIELD TOWNSHIP TOTALS	155	31	20.00%	12	16	12	26	22	18	
Irishtown 1	517	80	15.47%	38	28	33	35	49	53	
Irishtown 2	279	32	11.47%	13	16	13	19	19	21	
IRISHTOWN TOWNSHIP TOTALS	796	112	14.07%	51	44	46	54	68	74	
East Fork	242	27	11.16%	7	21	15	16	22	5	
EAST FORK TOWNSHIP TOTALS	242	27	11.16%	7	21	15	16	22	5	
Wade 1	182	19	10.44%	10	12	10	14	9	7	
Wade 2	72	1	1.39%	0	1	1	1	1	0	
WADE TOWNSHIP TOTALS	254	20	7.87%	10	13	11	15	10	7	
Carlyle 1	731	159	21.75%	86	97	89	93	79	62	
Carlyle 2	790	92	11.65%	40	62	58	63	47	44	
Carlyle 3	562	81	14.41%	37	53	44	54	37	37	
Carlyle 4	528	137	25.95%	58	94	80	83	76	63	
CARLYLE TOWNSHIP TOTALS	2,611	469	17.96%	221	306	271	293	239	206	
Clement	379	50	13.19%	19	38	25	28	31	17	
CLEMENT TOWNSHIP TOTALS	379	50	13.19%	19	38	25	28	31	17	
Meridian	302	43	14.24%	12	20	29	30	27	17	
MERIDIAN TOWNSHIP TOTALS	302	43	14.24%	12	20	29	30	27	17	
Santa Fe	124	8	6.45%	2	7	6	5	2	4	
SANTA FE TOWNSHIP TOTALS	124	8	6.45%	2	7	6	5	2	4	
Lake 1	546	50	9.16%	21	32	33	34	29	14	
Lake 2	137	9	6.57%	6	8	5	4	3	3	
LAKE TOWNSHIP TOTALS	683	59	8.64%	27	40	38	38	32	17	
Brookside 1	158	16	10.13%	4	11	10	7	10	9	
BROOKSIDE TOWNSHIP TOTALS	158	16	10.13%	4	11	10	7	10	9	
CLINTON TOTALS	5,704	835	14.64%	365	516	463	512	463	374	
Tamalco 1	0	5	0.00%	0	3	2	3	5	5	

Consolidated Election

April 7, 2015 Mary Rakers Clinton County Clerk

Carlyle CUSD 1 For Members Of The Board Of Education (To Serve A Full 4-Year Term) (Vote for not more than FOUR)

Carlyle CUSD 1

I, Mary Rakers, Clinton County Clerk, do hereby certify that the above is a correct copy of the Canvass of votes cast at the Consolidated Election held in Clinton County on Tuesday, April 7, 2015. This canvass was made by the County Canvassing Board of Clinton County and is now on file in my office.

Mary Rakers

Mary Rakers, Clinton County Clerk



Wesclin CUSD 3

Dated: Friday, April 24th, 2015 Issued by:

Mary Rakers

Wesclin CUSD 3 For Members Of The Board Of Education (To Serve An Unexpired 2-Year Term) (Vote for ONE)

	REGISTERED VOTERS	BALLOTS CAST	TURNOUT	UNINCORPORATED AREA TODD A. JUEHNE	
Sugar Creek 1	8	0	0.00%	0	
Sugar Creek 2	1,133	132	11.65%	104	
Sugar Creek 3	772	66	8.55%	54	
Sugar Creek 4	858	110	12.82%	88	
Sugar Creek 5	4	0	0.00%	0	
SUGAR CREEK TOWNSHIP TOTALS	2,775	308	11.10%	246	
Lookingglass 1	1,049	243	23.16%	200	
Lookingglass 2	461	56	12.15%	45	
Lookingglass 3	249	22	8.84%	19	
Lookingglass 4	18	0	0.00%	0	
Lookingglass 5	5	2	40.00%	2	
Lookingglass 6	1,005	181	18.01%	152	
LOOKINGGLASS TOWNSHIP TOTALS	2,787	504	18.08%	418	
CLINTON TOTALS	5,562	812	14.60%	664	
Mascoutah 1	1	0	0.00%	0	
ST. CLAIR TOTALS	1	0	0.00%	0	
TOTALS	5,563	812	14.60%	664	

Consolidated Election

Wesclin CUSD 3 For Members Of The Board Of Education (To Serve A Full 4-Year Term) (Vote for not more than FOUR)

	REGISTERED VOTERS	BALLOTS CAST	TURNOUT	UNINCORPORATED AREA SHELLY HOERCHLER	TINA M. LITTEKEN	INCORPORATED AREA RANDY SCHORFHEIDE	SANDRA PADAK	KENT G. JEANNERET	STACY L. WELLEN	MATTHEW J. FRIDLEY	JAMIE BROWN
Sugar Creek 1	8	0	0.00%	0	0	0	0	0	0	0	0
Sugar Creek 2	1,133	132	11.65%	42	80	42	69	39	56	80	53
Sugar Creek 3	772	66	8.55%	23	41	20	36	19	26	41	36
Sugar Creek 4	858	110	12.82%	26	62	29	64	33	29	83	76
Sugar Creek 5	4	0	0.00%	0	0	0	0	0	0	0	0
SUGAR CREEK TOWNSHIP TOTALS	2,775	308	11.10%	91	183	91	169	91	111	204	165
Lookingglass 1	1,049	243	23.16%	94	114	119	97	86	94	137	76
Lookingglass 2	461	56	12.15%	26	29	18	19	9	27	26	18
Lookingglass 3	249	22	8.84%	13	13	7	4	2	11	9	9
Lookingglass 4	18	0	0.00%	0	0	0	0	0	0	0	0
Lookingglass 5	5	2	40.00%	2	2	0	2	0	1	1	0
Lookingglass 6	1,005	181	18.01%	75	80	71	54	52	71	107	43
LOOKINGGLASS TOWNSHIP TOTALS	2,787	504	18.08%	210	238	215	176	149	204	280	146
CLINTON TOTALS	5,562	812	14.60%	301	421	306	345	240	315	484	311
Mascoutah 1	1	0	0.00%	0	0	0	0	0	0	0	0
ST. CLAIR TOTALS	1	0	0.00%	0	0	0	0	0	0	0	0
TOTALS	5,563	812	14.60%	301	421	306	345	240	315	484	311

April 7, 2015 Mary Rakers Clinton County Clerk

Wesclin CUSD 3

I, Mary Rakers, Clinton County Clerk, do hereby certify that the above is a correct copy of the Canvass of votes cast at the Consolidated Election held in Clinton County on Tuesday, April 7, 2015. This canvass was made by the County Canvassing Board of Clinton County and is now on file in my office.

Mary Rakers

Mary Rakers, Clinton County Clerk



Central HSD 71

Dated: Friday, April 24th, 2015 Issued by:

Mary Rakers

Central HSD 71 For Members Of The Board Of Education (To Serve A Full 4-Year Term) (Vote for not more than THREE)

	REGISTERED VOTERS	BALLOTS CAST	TURNOUT	DAVID G. WELLEN	DENNIS MEIER	TIM RICHTER	MIKE NETTEMEIER	SEAN P. KENNEDY	
St Rose 1	742	83	11.19%	40	43	57	47	25	
St Rose 2	294	34	11.56%	19	17	23	18	8	
ST. ROSE TOWNSHIP TOTALS	1,036	117	11.29%	59	60	80	65	33	
Wheatfield	201	66	32.84%	36	39	39	38	23	
WHEATFIELD TOWNSHIP TOTALS	201	66	32.84%	36	39	39	38	23	
Sugar Creek 1	863	66	7.65%	38	31	48	42	21	
Sugar Creek 2	2	0	0.00%	0	0	0	0	0	
Sugar Creek 5	829	60	7.24%	30	26	41	42	17	
SUGAR CREEK TOWNSHIP TOTALS	1,694	126	7.44%	68	57	89	84	38	
Breese 1	852	267	31.34%	108	140	181	154	69	
Breese 2	874	273	31.24%	127	131	165	163	67	
Breese 3	1,177	515	43.76%	188	234	313	306	132	
Breese 4	1,046	365	34.89%	151	188	235	212	102	
BREESE TOWNSHIP TOTALS	3,949	1,420	35.96%	574	693	894	835	370	
Wade 1	303	103	33.99%	41	58	55	53	25	
Wade 2	602	173	28.74%	65	98	94	76	45	
WADE TOWNSHIP TOTALS	905	276	30.50%	106	156	149	129	70	
Lookingglass 2	7	1	14.29%	1	1	0	1	0	
Lookingglass 3	16	1	6.25%	1	0	1	1	0	
Lookingglass 4	922	156	16.92%	88	61	59	62	121	
Lookingglass 5	504	45	8.93%	36	13	22	21	24	
LOOKINGGLASS TOWNSHIP TOTALS	1,449	203	14.01%	126	75	82	85	145	
Germantown 1	918	89	9.69%	58	33	52	53	36	
Germantown 2	584	27	4.62%	13	10	10	14	13	
GERMANTOWN TOWNSHIP TOTALS	1,502	116	7.72%	71	43	62	67	49	
Santa Fe	729	140	19.20%	79	63	79	69	35	
SANTA FE TOWNSHIP TOTALS	729	140	19.20%	79	63	79	69	35	
CLINTON TOTALS	11,465	2,464	21.49%	1,119	1,186	1,474	1,372	763	
Burgess 2	0	12	0.00%	3	1	9	9	0	
BOND TOTALS	0	12	0.00%	3	1	9	9	0	

Central HSD 71 For Members Of The Board Of Education (To Serve A Full 4-Year Term) (Vote for not more than THREE)

	REGISTERED VOTERS	BALLOTS CAST	TURNOUT	DAVID G. WELLEN	DENNIS MEIER	TIM RICHTER	MIKE NETTEMEIER	SEAN P. KENNEDY	
Helvetia 1	0	0	0.00%	0	0	0	0	0	
MADISON TOTALS	0	0	0.00%	0	0	0	0	0	
TOTALS	11,465	2,476	21.60%	1,122	1,187	1,483	1,381	763	

Central HSD 71

I, Mary Rakers, Clinton County Clerk, do hereby certify that the above is a correct copy of the Canvass of votes cast at the Consolidated Election held in Clinton County on Tuesday, April 7, 2015. This canvass was made by the County Canvassing Board of Clinton County and is now on file in my office.

Mary Rakers

Mary Rakers, Clinton County Clerk



Kaskaskia College 501

Dated: Friday, April 24th, 2015 Issued by:

Mary Rakers

	REGISTERED VOTERS	BALLOTS CAST	TURNOUT	JACK C. MAYS	JIM BEASLEY	LAURA WEDEKEMPER	
St Rose 1	742	83	11.19%	51	54	70	
St Rose 2	294	34	11.56%	21	21	24	
ST. ROSE TOWNSHIP TOTALS	1,036	117	11.29%	72	75	94	
Wheatfield	356	97	27.25%	48	52	72	
WHEATFIELD TOWNSHIP TOTALS	356	97	27.25%	48	52	72	
Irishtown 1	517	80	15.47%	32	34	46	
Irishtown 2	279	32	11.47%	6	11	22	
IRISHTOWN TOWNSHIP TOTALS	796	112	14.07%	38	45	68	
East Fork	289	36	12.46%	18	18	28	
EAST FORK TOWNSHIP TOTALS	289	36	12.46%	18	18	28	
Sugar Creek 1	871	66	7.58%	45	48	51	
Sugar Creek 2	1,135	132	11.63%	72	79	79	
Sugar Creek 3	772	66	8.55%	38	43	44	
Sugar Creek 4	858	110	12.82%	57	66	71	
Sugar Creek 5	833	60	7.20%	41	40	46	
SUGAR CREEK FOWNSHIP TOTALS	4,469	434	9.71%	253	276	291	
Breese 1	852	267	31.34%	137	145	181	
Breese 2	874	273	31.24%	144	145	173	
Breese 3	1,177	515	43.76%	214	225	305	
Breese 4	1,046	365	34.89%	166	181	231	
BREESE TOWNSHIP TOTALS	3,949	1,420	35.96%	661	696	890	
Wade 1	485	122	25.15%	52	53	81	
Wade 2	674	174	25.82%	80	91	116	
WADE TOWNSHIP TOTALS	1,159	296	25.54%	132	144	197	
Carlyle 1	731	159	21.75%	63	73	116	
Carlyle 2	790	92	11.65%	45	49	63	
Carlyle 3	562	81	14.41%	42	39	58	
Carlyle 4	528	137	25.95%	58	60	96	
CARLYLE TOWNSHIP TOTALS	2,611	469	17.96%	208	221	333	

	REGISTERED VOTERS	BALLOTS CAST	TURNOUT	JACK C. MAYS	JIM BEASLEY	LAURA WEDEKEMPER	
CLEMENT TOWNSHIP TOTALS	379	50	13.19%	21	25	42	
Meridian	377	46	12.20%	24	22	42	
MERIDIAN TOWNSHIP TOTALS	377	46	12.20%	24	22	42	
Lookingglass 1	1,049	243	23.16%	146	153	154	
Lookingglass 2	468	57	12.18%	22	23	37	
Lookingglass 3	265	23	8.68%	16	13	15	
Lookingglass 4	940	156	16.60%	90	92	100	
Lookingglass 5	509	47	9.23%	26	29	35	
Lookingglass 6	1,005	181	18.01%	107	106	109	
LOOKINGGLASS TOWNSHIP TOTALS	4,236	707	16.69%	407	416	450	
Germantown 1	918	89	9.69%	62	65	65	
Germantown 2	584	27	4.62%	14	16	17	
GERMANTOWN TOWNSHIP TOTALS	1,502	116	7.72%	76	81	82	
Santa Fe	853	148	17.35%	77	82	98	
SANTA FE TOWNSHIP TOTALS	853	148	17.35%	77	82	98	
Lake 1	546	50	9.16%	28	32	41	
Lake 2	137	9	6.57%	3	6	7	
LAKE TOWNSHIP TOTALS	683	59	8.64%	31	38	48	
Brookside 1	411	56	13.63%	39	36	42	
Brookside 2	339	43	12.68%	30	31	28	
Brookside 3	492	36	7.32%	30	21	25	
Brookside 4	424	102	24.06%	67	68	72	
Brookside 5	555	93	16.76%	55	66	60	
BROOKSIDE TOWNSHIP TOTALS	2,221	330	14.86%	221	222	227	
CLINTON TOTALS	24,916	4,437	17.81%	2,287	2,413	2,962	
Mascoutah 1	1	0	0.00%	0	0	0	
ST. CLAIR TOTALS	1	0	0.00%	0	0	0	
Bear Grove 1	435	19	4.37%	13	15	13	
Kaskaskia 1	434	8	1.84%	5	5	6	
Pope 1	173	35	20.23%	13	15	21	

	REGISTERED VOTERS	BALLOTS CAST	TURNOUT	JACK C. MAYS	JIM BEASLEY	LAURA WEDEKEMPER	
Sefton 1	0	0	0.00%	0	0	0	
Seminary 1	408	23	5.64%	13	15	14	
Shafter 1	336	11	3.27%	8	9	9	
Sharon 1	565	14	2.48%	10	11	11	
Vandalia 1	279	10	3.58%	7	8	7	
Vandalia 2	593	35	5.90%	18	23	19	
Vandalia 3	422	9	2.13%	5	7	5	
Vandalia 4	512	29	5.66%	21	24	24	
Vandalia 5	439	16	3.64%	8	9	10	
Vandalia 6	836	30	3.59%	21	23	24	
Vandalia 7	643	38	5.91%	29	31	29	
Vandalia 8	733	39	5.32%	33	32	31	
Vandalia 9	460	16	3.48%	9	11	8	
Wilberton 1	241	24	9.96%	18	18	20	
FAYETTE TOTALS	7,509	356	4.74%	231	256	251	
Ashley	554	159	28.70%	78	85	93	
Beaucoup	428	57	13.32%	39	36	38	
Bolo	317	34	10.73%	22	20	23	
Covington	283	26	9.19%	18	15	19	
Du Bois 1	262	36	13.74%	19	18	20	
Du Bois 2	246	37	15.04%	19	20	17	
Hoyleton 1	502	74	14.74%	47	49	56	
Hoyleton 2	256	33	12.89%				
Irvington 1		00	12.0070	24	25	25	
	587	76	12.95%	24 55	25 47	25 44	
Irvington 2							
Irvington 2 Johannisburg	587	76	12.95%	55	47	44	
	587 242	76 25	12.95% 10.33%	55 23	47 19	44 21	
Johannisburg	587 242 106	76 25 18	12.95% 10.33% 16.98%	55 23 10	47 19 10	44 21 14	
Johannisburg Nashville 1	587 242 106 310	76 25 18 32	12.95% 10.33% 16.98% 10.32%	55 23 10 14	47 19 10 12	44 21 14 17	
Johannisburg Nashville 1 Nashville 2	587 242 106 310 483	76 25 18 32 64	12.95% 10.33% 16.98% 10.32% 13.25%	55 23 10 14 39	47 19 10 12 39	44 21 14 17 40	
Johannisburg Nashville 1 Nashville 2 Nashville 3	587 242 106 310 483 830	76 25 18 32 64 147	12.95% 10.33% 16.98% 10.32% 13.25% 17.71%	55 23 10 14 39 77	47 19 10 12 39 78	44 21 14 17 40 79	
Johannisburg Nashville 1 Nashville 2 Nashville 3 Nashville 4	587 242 106 310 483 830 828	76 25 18 32 64 147 126	12.95% 10.33% 16.98% 10.32% 13.25% 17.71% 15.22%	55 23 10 14 39 77 63	47 19 10 12 39 78 64	44 21 14 17 40 79 65	
Johannisburg Nashville 1 Nashville 2 Nashville 3 Nashville 4 Oakdale	587 242 106 310 483 830 828 422	76 25 18 32 64 147 126 65	12.95% 10.33% 16.98% 10.32% 13.25% 17.71% 15.22% 15.40%	55 23 10 14 39 77 63 39	47 19 10 12 39 78 64 39	44 21 14 17 40 79 65 44	
Johannisburg Nashville 1 Nashville 2 Nashville 3 Nashville 4 Oakdale Okawville 1	587 242 106 310 483 830 828 422 1,159	76 25 18 32 64 147 126 65 144	12.95% 10.33% 16.98% 10.32% 13.25% 17.71% 15.22% 15.40% 12.42%	55 23 10 14 39 77 63 39 80	47 19 10 12 39 78 64 39 84	44 21 14 17 40 79 65 44 95	

	REGISTERED VOTERS	BALLOTS CAST	TURNOUT	JACK C. MAYS	JIM BEASLEY	LAURA WEDEKEMPER	
Richview	216	30	13.89%	16	14	15	
Venedy	297	36	12.12%	18	16	24	
WASHINGTON TOTALS	9,271	1,329	14.34%	766	755	823	
Alma 1	332	21	6.33%	14	13	19	
Alma 2	252	29	11.51%	22	23	23	
Carrigan	298	51	17.11%	25	35	39	
Centralia 01	444	106	23.87%	40	67	43	
Centralia 02	420	75	17.86%	31	53	31	
Centralia 03	369	35	9.49%	21	26	18	
Centralia 04	364	42	11.54%	26	26	31	
Centralia 05	541	112	20.70%	75	76	76	
Centralia 06	318	60	18.87%	38	31	35	
Centralia 07	398	79	19.85%	46	54	46	
Centralia 08	576	166	28.82%	111	108	96	
Centralia 09	464	51	10.99%	36	34	28	
Centralia 10	415	57	13.73%	41	40	38	
Centralia 11	909	141	15.51%	91	94	75	
Centralia 12	538	73	13.57%	47	46	46	
Centralia 13	367	1	0.27%	1	1	1	
Centralia 14	1,050	295	28.10%	195	181	186	
Centralia 15	398	43	10.80%	23	25	20	
Centralia 16	534	142	26.59%	94	98	91	
Centralia 17	1,172	320	27.30%	204	202	201	
Centralia 18	293	38	12.97%	23	29	25	
Foster	248	40	16.13%	26	27	28	
Haines	622	32	5.14%	21	19	21	
luka	654	81	12.39%	44	55	55	
Kinmundy 1	531	80	15.07%	40	50	49	
Kinmundy 2	237	20	8.44%	6	8	6	
Meacham	261	18	6.90%	11	16	12	
Odin 1	660	107	16.21%	52	78	66	
Odin 2	379	69	18.21%	33	51	40	
Omega	352	32	9.09%	15	18	22	
Patoka 1	544	149	27.39%	85	85	93	
Patoka 2	205	25	12.20%	14	15	16	

	REGISTERED VOTERS	BALLOTS CAST	TURNOUT	JACK C. MAYS	JIM BEASLEY	LAURA WEDEKEMPER
Raccoon	1,158	47	4.06%	38	26	25
Romine	325	18	5.54%	13	14	13
Salem 1	482	115	23.86%	61	66	70
Salem 2	308	49	15.91%	26	31	39
Salem 3	543	110	20.26%	61	85	69
Salem 4	613	148	24.14%	76	91	98
Salem 5	396	39	9.85%	18	27	21
Salem 6	666	209	31.38%	110	136	131
Salem 7	881	304	34.51%	145	191	179
Salem 8	1,170	178	15.21%	91	109	104
Salem 9	661	168	25.42%	89	109	101
Sandoval 1	426	52	12.21%	20	33	29
Sandoval 2	420	121	25.37%	48	64	65
Sandoval 3	520	26	5.00%	15	16	14
Stevenson	888	63	7.09%	40	41	44
Tonti	681	57	8.37%	40	40	41
MARION TOTALS	25,340	4,294	16.95%	2,442	2,763	2,619
Burgess 1	0	122	0.00%	33	39	50
Burgess 2	0	91	0.00%	28	29	34
Central 1	0	323				
	U			20	110	1.72
Central 2	0		0.00%	88	110	125
Central 2	0	103	0.00%	32	42	29
Central 3	0	103 134	0.00% 0.00%	32 41	42 43	29 50
Central 3 Central 4	0	103 134 120	0.00% 0.00% 0.00%	32 41 37	42 43 35	29 50 48
Central 3 Central 4 Central 5	0 0 0	103 134 120 112	0.00% 0.00% 0.00%	32 41 37 33	42 43 35 40	29 50 48 39
Central 3 Central 4 Central 5 Central 6	0 0 0	103 134 120 112 112	0.00% 0.00% 0.00% 0.00%	32 41 37 33 29	42 43 35 40 39	29 50 48 39 44
Central 3 Central 4 Central 5 Central 6 Central 7	0 0 0 0 0	103 134 120 112 112 107	0.00% 0.00% 0.00% 0.00% 0.00%	32 41 37 33 29 35	42 43 35 40 39 33	29 50 48 39 44 39
Central 3 Central 4 Central 5 Central 6 Central 7 Central 1-A	0 0 0 0 0 0	103 134 120 112 112 107 331	0.00% 0.00% 0.00% 0.00% 0.00% 0.00%	32 41 37 33 29 35 97	42 43 35 40 39 33 108	29 50 48 39 44 39 126
Central 3 Central 4 Central 5 Central 6 Central 7 Central 1-A Lagrange 1	0 0 0 0 0 0 0	103 134 120 112 112 107 331 53	0.00% 0.00% 0.00% 0.00% 0.00% 0.00% 0.00%	32 41 37 33 29 35 97 12	42 43 35 40 39 33 108 20	29 50 48 39 44 39 126 21
Central 3 Central 4 Central 5 Central 6 Central 7 Central 1-A Lagrange 1 Lagrange 2	0 0 0 0 0 0 0 0	103 134 120 112 112 107 331 53 122	0.00% 0.00% 0.00% 0.00% 0.00% 0.00% 0.00%	32 41 37 33 29 35 97 12 29	42 43 35 40 39 33 108 20 47	29 50 48 39 44 39 126 21 46
Central 3 Central 4 Central 5 Central 6 Central 7 Central 1-A Lagrange 1 Lagrange 2 Mills	0 0 0 0 0 0 0 0 0	103 134 120 112 112 107 331 53 122 77	0.00% 0.00% 0.00% 0.00% 0.00% 0.00% 0.00% 0.00%	32 41 37 33 29 35 97 12 29 16	42 43 35 40 39 33 108 20 47 27	29 50 48 39 44 39 126 21 46 34
Central 3 Central 4 Central 5 Central 6 Central 7 Central 1-A Lagrange 1 Lagrange 2 Mills Mulberry Grove 1	0 0 0 0 0 0 0 0 0 0 0	103 134 120 112 112 107 331 53 122	0.00% 0.00% 0.00% 0.00% 0.00% 0.00% 0.00%	32 41 37 33 29 35 97 12 29	42 43 35 40 39 33 108 20 47	29 50 48 39 44 39 126 21 46
Central 3 Central 4 Central 5 Central 6 Central 7 Central 1-A Lagrange 1 Lagrange 2 Mills	0 0 0 0 0 0 0 0 0	103 134 120 112 112 107 331 53 122 77	0.00% 0.00% 0.00% 0.00% 0.00% 0.00% 0.00% 0.00%	32 41 37 33 29 35 97 12 29 16	42 43 35 40 39 33 108 20 47 27	29 50 48 39 44 39 126 21 46 34
Central 3 Central 4 Central 5 Central 6 Central 7 Central 1-A Lagrange 1 Lagrange 2 Mills Mulberry Grove 1 Mulberry Grove 2 Old Ripley	0 0 0 0 0 0 0 0 0 0 0	103 134 120 112 112 107 331 53 122 77 88	0.00% 0.00% 0.00% 0.00% 0.00% 0.00% 0.00% 0.00% 0.00%	32 41 37 33 29 35 97 12 29 16 26	42 43 35 40 39 33 108 20 47 27 30	29 50 48 39 44 39 126 21 46 34 32
Central 3 Central 4 Central 5 Central 6 Central 7 Central 1-A Lagrange 1 Lagrange 2 Mills Mulberry Grove 1 Mulberry Grove 2	0 0 0 0 0 0 0 0 0 0 0 0	103 134 120 112 112 107 331 53 122 77 88 70	0.00% 0.00% 0.00% 0.00% 0.00% 0.00% 0.00% 0.00% 0.00% 0.00%	32 41 37 33 29 35 97 12 29 16 26 21	42 43 35 40 39 33 108 20 47 27 30 25	29 50 48 39 44 39 126 21 46 34 32 24

	REGISTERED VOTERS	BALLOTS CAST	TURNOUT	JACK C. MAYS	JIM BEASLEY	LAURA WEDEKEMPER
Shoal Creek 1	0	51	0.00%	14	14	23
Shoal Creek 3	0	86	0.00%	29	29	28
Shoal Creek 4	0	116	0.00%	33	39	44
Tamalco 1	0	31	0.00%	9	9	13
Tamalco 2	0	82	0.00%	21	26	35
BOND TOTALS	0	2,633	0.00%	749	894	990
Helvetia 1	0	0	0.00%	0	0	0
MADISON TOTALS	0	0	0.00%	0	0	0
Fillmore	0	0	0.00%	0	0	0
Grisham 1	0	0	0.00%	0	0	0
South Fillmore	0	8	0.00%	7	5	6
Walshville	0	5	0.00%	0	1	1
MONTGOMERY TOTALS	0	13	0.00%	7	6	7
Farrington	0	5	0.00%	1	2	2
Grand Prairie	0	61	0.00%	38	31	29
Rome 1	0	2	0.00%	1	0	1
Rome 2	0	79	0.00%	55	46	41
JEFFERSON TOTALS	0	147	0.00%	95	79	73
TOTALS	67,037	13,209	19.70%	6,577	7,166	7,725

Kaskaskia College 501

I, Mary Rakers, Clinton County Clerk, do hereby certify that the above is a correct copy of the Canvass of votes cast at the Consolidated Election held in Clinton County on Tuesday, April 7, 2015. This canvass was made by the County Canvassing Board of Clinton County and is now on file in my office.

+ Rakers Mary

Mary Rakers, Clinton County Clerk